

# CITY COUNCIL WORK SESSION AGENDA MONDAY, AUGUST 14, 2023 SPRING LAKE PARK CITY HALL, 1301 81ST AVE NE at 5:30 PM

- 1. CALL TO ORDER
- 2. DISCUSSION ITEMS
  - A. 2024 City Administrator Budget Proposal (Buchholtz)
  - B. Review Night to Unite Event
  - C. City Hall Update
- 3. REPORT
  - A. Council Reports
  - B. Administrator Report
- 4. ADJOURN



# 2024 General Fund Budget



# Memorandum

To: Mayor Nelson and Members of the City Council

From: Daniel R. Buchholtz, MMC, Administrator, Clerk/Treasurer

Date: July 25, 2023

Subject: 2024 Administrator's Budget Proposal

On behalf of the City's Department Heads, I am pleased to present the proposed 2024 General Fund Budget for City Council consideration.

#### **Summary**

The 2024 General Fund budget shows an increase of 7.36%. The proposed General Fund levy for 2023, collectable in 2024, is proposed to increase by 3.39%, from \$3,685,047 to \$3,809,982.

The Capital Improvement Plan levy is proposed to increase by 5%, from \$176,500 to \$183,560. This proposed increase will maintain the purchasing power of our Equipment Fund. The proposed 2024 property tax levy for the 2022 Street Improvement project will remain the same as 2023 at \$24,078.

Debt service expenditures for 2024 will remain the same as 2023 at \$80,000.

The overall levy for 2023, collectable in 2024, is proposed to increase by 3.37%, from \$3,965,625 to \$4,099,385.

#### **Budget Process**

Budget forms were distributed to the Department Heads in late May. After each department submitted their 2024 requests, Accountant Melissa Barker and I met individually with each Department Head to discuss all requests and receive further explanation as to their necessity. A number of adjustments were made via those discussions. Based on the budget requests made by the Department Heads, I projected revenues from a number of different categories to arrive at a proposed property tax levy.

The City Council will review the Administrator's Budget Proposal at a work session on August 14, 2023 at 5:30pm. If needed, a second work session will be scheduled for August 28, 2023 at 5:30pm. The preliminary tax levy is tentatively scheduled for the September 5, 2023 City Council meeting, but could be scheduled for the September 18 meeting if needed. The annual Truth in

Taxation hearing will occur on December 4, 2023. Final budget and tax levy adoption will occur on December 18, 2023.

#### General Factors Affecting the Budget

- Tax Base. We have not yet received the estimated market value for the Ramsey County portion of the City. We should receive that data by the end of August. For the Anoka County portion of the City, the estimated market value increased by 7.37% to \$873,019,477. Preliminary net tax capacity for the Anoka County portion of the City is \$10,195,860. The City had \$6,121,600 in new construction added to the property tax rolls for pay 2024 taxes. The median home value for pay 2024 property taxes is \$285,800, which is a median increase of 0.63%.
- State Budget and Legislative Impacts. There were no levy limits established for the 2024 budget. Local Government Aid (LGA) is projected to increase by \$206,563 for the 2024 budget year. The Minnesota Department of Revenue has stated that revenues continue to exceed projections.
- Economy. Inflation continues to be a threat to economic growth, but it has cooled significantly with tightening of fiscal policy. The most recent inflation figures show the consumer price index rose 3% from a year earlier, the lowest rate since March 2021. Core CPI, which removes more volatile food and energy costs, dropped to 4.8%, the lowest since October 2021. The unemployment rate in Minnesota is at 2.8%, well below the long-term average unemployment rate of 4.77%. Nationwide, the unemployment rate stands at 3.6%, near a historic low. Employers have added 1.6 million new jobs in the first six months of 2023. Based on the unemployment rate and job growth, the Federal Reserve believes that a recession is not inevitable. However, the New York Fed recession probability indicator suggests there is a 68.2% chance of a recession sometime in the next 12 months.

Below is an economic forecast summary prepared by Wells Fargo.

	Act	cual	Forecast		
	<u> 2021</u>	<u> 2022</u>	<u> 2023</u>	2024	
Real GDP	5.9%	2.1%	1.7%	0.1%	
Personal Consumption	8.3%	2.7%	2.1%	0.3%	
Industrial Production	4.4%	3.4%	-0.6%	-2.8%	
Corporate Profits Before Taxes	22.6%	6.6%	-5.2%	-0.3%	
Unemployment Rate	5.4%	3.6%	3.6%	4.4%	
Housing Starts (millions of units)	1.60	1.55	1.30	1.32	
Inflation Indicators (year over year % change)					
Personal Consumption Expenditure Deflator	4.0%	6.3%	3.7%	2.2%	
Consumer Price Index	4.7%	8.0%	4.0%	2.5%	
Interest Rates (annual average)					
Federal Funds Target Rates	0.25%	2.02%	5.31%	4.13%	
Conventional Mortgage Rate	3.03%	5.38%	6.60%	5.83%	
10 Year Treasury Note	1.45%	2.95%	3.66%	3.16%	

#### Revenues

The proposed revenues for the 2024 General Fund budget total \$5,410,212. Property taxes are proposed to fund 70.4% of the General Fund budget. While property taxes are a major funding source for the City, there are several categories of revenues that contribute \$1.6 million that would otherwise fall on property taxpayers. The chart below compares these categories.

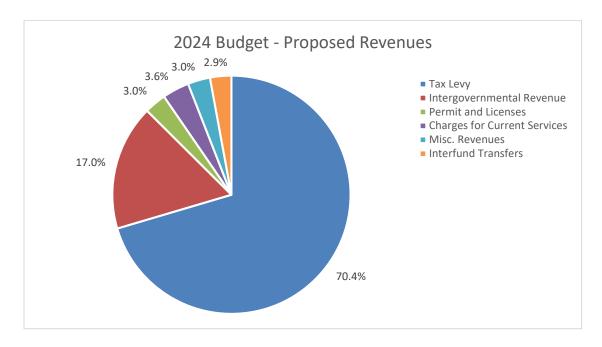
Revenue	202	23 Budget	202	24 Budget	% Change	\$ Change
Tax Levy	\$	3,685,047	\$	3,809,982	3.39%	\$124,935
Intergovernmental Revenue		725,157		921,720	27.11%	196,563
Permit and Licenses		154,422		160,289	3.80%	5,867
Charges for Current Services		193,924		197,462	1.82%	3,538
Miscellaneous Revenues		131,615		164,257	24.80%	32,642
Interfund Transfers		149,342		156,502	4.79%	7,160
<b>Total Revenues</b>	\$	5,039,507	\$	5,410,212	<u>7.36</u> %	\$370,705

Local Government Aid is expected to increase by \$206,563 to \$771,720.

The proposed budget eliminates the Liquor Fund transfer.

The City will be receiving one-time Public Safety Aid, which will be deposited into a separate fund (see discussion on this later in the memorandum). The proposed budget calls for a portion of these funds to be used for phasing in the difference in cost between the elimination of a Police Records Technician and the addition of a Patrol Officer position.

The pie chart below shows the breakdown of General Fund revenue by type.



#### **Expenditures**

The proposed expenditures for the 2024 General Fund budget total \$5,417,724, an increase of 7.51% from 2023.

The following table is a summary of the 2024 expenditure budget by Department.

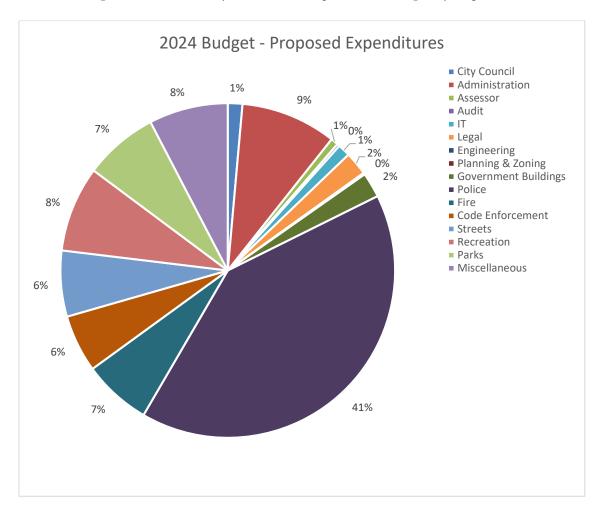
Expenditure	2023 Budget	2024 Budget	% Change	<b>\$ Change</b>
City Council	\$ 73,210	\$ 76,575	4.60%	\$ 3,365
Administration	490,435	500,863	2.13%	10,428
Assessor	38,000	39,140	3.00%	1,140
Audit	12,425	13,400	7.85%	975
I.T.	62,689	64,928	3.57%	2,239
Legal	122,500	122,500	0.00%	_
Engineering	6,500	6,500	0.00%	_
Planning and Zoning	2,000	2,500	25.00%	500
Government Buildings	129,224	130,965	1.35%	1,741
Police	2,132,741	2,206,474	3.46%	73,733
Fire	310,505	357,317	15.08%	46,812
Code Enforcement	296,962	301,937	1.68%	4,975
Streets	307,372	345,085	12.27%	37,713
Recreation	424,704	448,435	5.59%	23,731
Parks	382,940	388,110	1.35%	5,170
Miscellaneous	247,300	405,483	63.96%	158,183
Total Expenditures	\$ 5,039,507	\$ 5,410,212	7.36%	\$370,705

There are a number of factors driving expenditure growth for the upcoming year. I have summarized some of those factors below:

- Wages and benefits. The 2024 COLA has yet to be established. Funds have been included
  in the proposed budget (under Miscellaneous) to accommodate for that expense once
  union contracts are settled. The City has a negotiation session scheduled with the Patrol
  Officers on August 24.
- Fire Department Budget. The City's Fire Department Contract with SBM Fire Department is set to increase from \$264,095 to \$290,575, an increase of 10%. A major driver of this increase is due to the transition to the duty crew model for evening and weekend response. The capital outlay budget is increasing from \$46,410 to \$66,742, an increase of 43%. I have included the detail for the SBM Fire Department's budget for your review.
- Police Department Staffing Study Implementation. The proposed budget eliminates a vacant Records Management Technician position from the budget and includes a new Patrol Officer position. The difference in cost between the two positions will be funded for 2024 with a portion of the one-time Public Safety Aid.
- *Temporary Salaries*. Staff is proposing to increase salaries for temporary positions in an effort to recruit candidates for these positions. The salary range for temporary employees

- in the Recreation Department will be increasing to \$19-25/hour and the salary range for temporary employees in the Parks Department temporary staff will be \$15-20/hour.
- Worker's Compensation. Worker's compensation rates for police employees have increased significantly due to law enforcement PTSD claims. Those increases have been reflected in the proposed budget. We are hopeful that the rate of increase for these PTSD claims will reduce with the implementation of the new duty disability reform legislation.
- Recreation Part-time Position. The proposed budget increases hours for the Part-Time Office Support position from 20 hours per week to 28 hours per week. A memo from Recreation Director Okey outlining the justification for this increase is included with this memorandum.
- Squad Car Replacement. The transition from the Dodge Charger to the Dodge Durango, and the associated equipment, has increased the budget by approximately \$7,500 over 2023.
- Forestry. The City is starting to see the effects of Emerald Ash Borer. The proposed budget increases the transfer from \$20,000 to \$50,000 to the Forestry Fund to continue the process of removing infected trees from the City's parks and street right-of-ways.

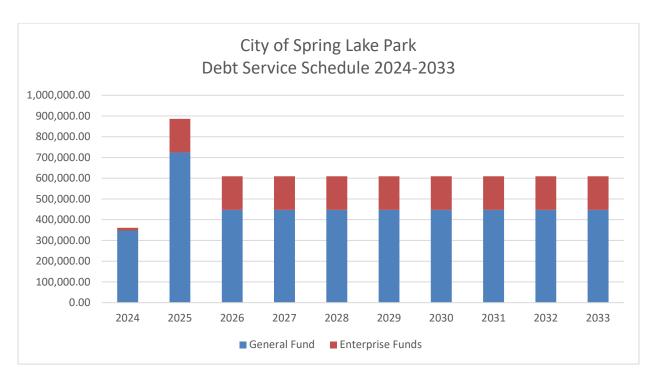
The following table is a summary of the 2024 expenditure budget by Department:



#### Debt Service

The City currently has one outstanding bond for which it levies debt service – the 2021A General Obligation Improvement Refunding Bond. The debt service levy for this bond is \$80,000.

The City Council is anticipating the issuance of a Capital Improvement Plan bond to finance the 2024 City Hall Renovation/Expansion project. The first bond payment would occur in 2025 and will continue through 2044. Staff has included this anticipated increase in debt service in the chart below.



The City's debt is well under the statutory cap of 3% of estimated market value. For taxes payable in 2024, the City's maximum debt limit is approximately \$26.8 million. The City's current debt is approximately \$1.6 million. Even with the proposed debt from the City Hall renovation/expansion project included, the City will have over \$19 million available under the debt limit.

#### Capital Levies

There are two capital levies proposed for 2023 taxes collectable in 2024. The first is a continuation of the \$24,078 annual levy to reimburse Fund 400, Revolving Construction, for expenditures related to the 2022 Street Improvement Project. The second is the Capital Improvement Plan levy. Last year, the City Council decided to not issue an equipment certificate but instead finance equipment that would have been paid for with proceeds from an equipment certificate with cash. Due to the increasing cost of equipment, staff is proposing increasing the Capital Improvement Plan levy by 5%.

#### Public Safety Aid

During the 2023 Session, the Legislature established a public safety aid for local governments. This new aid program will distribute one-time public safety aid to the city for public safety purposes. Public safety purposes can include community violence prevention and intervention programs; community engagement; mental health crisis response; victim services; training programs; first responder wellness; equipment related to fire, rescue and emergency services; or to pay other personnel or equipment costs. Ineligible expenses include employer contribution to the public employee police and fire fund, any expenses with alleged misconduct, purchase of tactical vehicles or tear gas, or the construction or improvements to a police station or related facilities.

Based on the approved aid formula, the City is expected to receive \$330,119. Staff is tentatively proposing to allocate 70% of the aid for Police Department expenditures and 30% of the aid toward capital obligations for SBM Fire Department. The aid proposed for the Fire Department would be in addition to the capital contribution outlined in the proposed budget.

Of the \$231,083 reserved for Police Department uses, staff is requesting to use \$45,000 over the next two years to phase in the cost of the new Patrol Officer. The remaining funds would be used for capital improvements or other eligible police public safety costs. Staff is requesting the remaining \$99,036 to be reserved for possible contribution to the SBM Capital Fund, should Mounds View and Blaine contribute a similar amount. This will help reduce future capital contributions for large-scale apparatus.

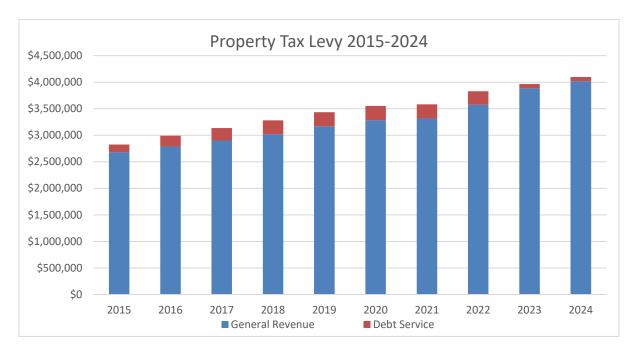
#### Proposed Property Tax Levy

The proposed 2024 tax levy is as follows:

Property Tax Levy	2023	2024	% Change	<b>\$ C</b>	Change
General Revenue	\$ 3,685,047	\$ 3,809,982	3.39%	\$	124,935
Capital Improvement Plan Levy	\$ 176,500	\$ 185,325	5.00%	\$	8,825
2022 Street Improvement Project Levy	\$ 24,078	\$ 24,078	0.00%	\$	-
Debt Service Levy	\$ 80,000	\$ 80,000	0.00%	\$	
Total Tax Levy	\$ 3,965,625	\$ 4,099,385	<u>3.37</u> %	\$	133,760

Once the City Council sets the preliminary tax levy, the final tax levy must be the same or lower than the preliminary tax levy.

The following chart shows the City's tax levy for the past 10 years.



#### Truth in Taxation

The City's annual Truth in Taxation meeting will be held on December 4, 2023 at 7:00pm, or shortly thereafter.

#### Budget Workshop

The budget workshop is scheduled for Monday, August 14, 2023 at 5:30pm at Spring Lake Park City Hall.

If you have any questions regarding the proposed 2024 General Fund budget, please do not hesitate to contact me at 763-784-6491.

#### **HISTORICAL REVENUE RECAP 2019-2024**

ACCT#	GENERAL FUND DESCRIPTION	2019 ACTUAL	2020 ACTUAL	2021 ACTUAL	2022 ACTUAL	2023 BUDGET	2024 BUDGET
	TAX LEVY:						
101-31010	CURRENT TAXES-LEVY	3,119,424.41	3,311,436.22	3,368,623.75	3,474,341.88	3,685,047	3,809,982
101-31020	DELINQUENT TAXES	41,800.49	18,816.52	20,362.60	17,662.64	0	0
101-31050	EXCESS TIF	0.00	0.00	0.00	0.00	0	0
101-31910	TAX PENALTIES & INTEREST	10,072.62	368.16	4,639.46	4,347.74	0	0
	INTERGOVERNMENTAL REVENU	IE:					
101-33401	LOCAL GOVERNMENT AID	396,715.00	509,111.00	546,048.00	551,424.00	565,157	771,720
101-33404	PERA INCREASE AID	5,775.00	0.00	0.00	0.00	0	0
101-33407	STATE FIRE AID	0.00	0.00	0.00	0.00	0	0
101-33416	POLICE TRAINING REIM	10,935.95	10,350.02	9,856.00	8,118.54	25,000	10,000
101-33421	POLICE-PERA	100,754.90	97,660.72	98,820.12	98,494.92	95,000	95,000
101-35101	COURT FINES	39,868.61	29,309.56	32,748.59	26,868.25	40,000	45,000
	PERMIT AND LICENSES:						
101-32110	LIQ,WINE,NON-INTOX,CLUB	32,659.69	21,911.35	35,260.00	41,126.63	25,960	31,827
101-32111	OFF-SALE LIQUOR	310.00	0.00	0.00	0.00	310	310
101-32178	PAWN INVESTIGATION FEE	100.00	0.00	100.00	100.00	0	0
101-32179	PAWN SHOP LICENSES	6,252.00	6,252.00	6,252.00	6,252.00	6,252	6,252
101-32180	CIG,DANCE,USED CAR,MISC	6,103.68	6,975.00	6,800.00	12,300.00	6,000	6,000
101-32181	SIGN PERMITS	13,117.50	3,934.70	6,027.50	8,498.25	5,500	5,500
101-32208	CONTRACTORS LICENSE	11,320.00	9,545.00	11,775.00	12,192.66	8,500	8,500
101-32210	BUILDING PERMITS	141,590.87	60,072.93	82,280.72	73,943.90	75,000	75,000
101-32211	BLDG PERMIT SURCHG	5,560.71	2,390.93	3,342.46	2,722.27	5,000	5,000
101-32215	DEMOLITION PERMIT	150.00	747.64	0.00	875.52	0	0
101-32230	PLUMBING PERMITS	10,196.92	7,094.62	7,941.70	9,418.30	5,000	5,000
101-32231	PLBG PERMIT SURCHG	150.14	107.80	82.95	146.60	500	500
101-32232	HEATING & A/C PERMITS	30,979.66	11,933.11	15,081.38	13,038.57	10,000	10,000
101-32233	HTG & A/C SURCHGS	936.06	192.38	298.69	237.06	1,000	1,000
101-32240	DOG & CAT REGISTRATION	670.00	492.00	640.00	1,041.00	400	400
101-32260	CERT OF OCCUPANCY	3,400.00	3,900.00	5,200.00	2,800.00	3,000	3,000
101-32261	VACANT PROPERTY REG**	2,400.00	400.00	800.00	0.00	2,000	2,000
101-32262	SOLICITORS LICENSE	100.00	0.00	0.00	0.00	0	0
	CHARGES FOR CURRENT SERVI	CES:					
101-34102	ZONING LETTERS	100.00	200.00	200.00	500.00	200	200
101-34103	SUP,ZONING,VARIANCE	7,760.00	6,850.00	9,012.50	7,900.00	5,500	5,500
101-34104	PLAN REVIEW FEES	79,463.44	24,963.96	33,166.29	25,902.49	40,000	40,000
101-34105	SALE OF MAPS, COPIES	900.25	139.60	69.50	47.00	300	300
101-34107	ASSESSMENT SEARCHES	50.00	25.00	0.00	0.00	100	100
101-34108	ADMIN SAC CHARGES	975.00	2,425.00	720.00	595.00	100	100
101-34109	FILING FEES	0.00	90.00	0.00	105.00	0	60
101-34110	ADMIN FEES (TAX STMTS)	0.00	0.00	0.00	(125.00)	0	0
101-34111	ADM GAMBLING EXP	62,653.45	36,106.00	37,188.00	38,300.00	39,449	41,027
101.34115	GUN RANGE USE	390.00	180.00	285.00	0.00	375	375
101-34117	FACILITY ROOM RENTAL	450.00	0.00	0.00	100.00	500	500
101-34201	POLICE & FIRE ALARM CALLS	3,975.00	975.00	3,300.00	7,625.00	2,000	3,500
101-34203	POLICE REPORTS	0.00	380.00	860.70	1,245.00	500	500

#### **HISTORICAL REVENUE RECAP 2019-2024**

ACCT#	GENERAL FUND DESCRIPTION	2019 ACTUAL	2020 ACTUAL	2021 ACTUAL	2022 ACTUAL	2023 BUDGET	2024 BUDGET
101-34204	RENTAL HOUSING REG	65,120.00	63,835.00	89,567.50	101,802.50	102,900	103,300
101-34204	R-OF-WAY APPLICATIONS	2,888.30	830.10	1,554.30	0.00	2,000	2,000
101-34203	R-OF-WAT AFFLICATIONS	2,000.30	630.10	1,554.50	0.00	2,000	2,000
	MISCELLANEOUS REVENUES:						
101-34801	INSURANCE DIVIDENDS	3,332.00	6,931.00	18,579.00	12,819.00	10,000	12,500
101-34949	RESTITUTION	217.84	363.91	1,782.19	1,332.69	0	0
101-34950	REFUND & REIM	9,751.82	502.51	12,894.17	40,911.09	5,000	7,500
101-35102	ADMN OFFENSE FINES	10,701.27	5,310.00	23,295.28	52,255.58	25,000	35,000
101-35347	TRAFFIC EDUCATION PRGM	0.00	0.00	0.00	0.00	0	0
101-35348	PROPERTY ROOM REVENUE	0.00	332.94	6.24	219.19	500	500
101-35349	MN DRIVING DIVERSION PRRM	1,100.00	1,300.00	1,200.00	600.00	750	750
101-35350	DETOX TRANSPRT REIM	120.00	60.00	30.00	0.00	200	200
101-36200	MISC REVENUES	0.00	0.00	0.00	0.00	0	0
101-36210	INTEREST EARNINGS	78,833.89	6,795.01	346.20	(64,861.52)	10,000.00	10,000.00
101-36230	CONTRIBUTIONS - PRIVATE	0.00	0.00	500.00	22,200.00	0.00	0.00
101-36901	LIAISON OFFICER	79,728.00	78,419.50	75,563.17	149,956.35	80,165.00	97,807.00
101-39100	REIMB FOR ADMIN SERVICES	8,100.00	5,050.00	0.00	375.00	0.00	0.00
101-39101	RECYCLE PARK PROGRAM	2,166.76	0.00	0.00	0.00	0.00	0.00
	INTERFUND TRANSFERS:						
101-39201	TRANSFER-OTHER FUNDS	0.00	205,628.05	0.00	0.00	0	0
101-39202	TRANSFER-P.U.	49,172.00	50,647.00	52,166.00	53,731.00	55,342	57,002
101-39203	TRANSFER-LIQUOR	75,000.00	50,000.00	25,000.00	25,000.00	25,000	0
101-39205	TRANSFER-TIF #6	0.00	3,000.00	3,000.00	3,000.00	3,000	3,000
101-39206	TRANSFER-RECYCLING	2,500.00	3,000.00	3,000.00	3,000.00	3,500	4,000
101-39207	TRANSFER-RECREATION	62,500.00	62,500.00	62,500.00	62,500.00	62,500	62,500
101-39XXX	TRANSFER FROM PUBLIC SAFET	0.00	0.00	0.00	0.00	0	30,000
TOTAL GEN	IERAL FUND	4,599,293.23	4,729,841.24	4,718,766.96	4,912,986.10	5,039,507	5,410,212

### **CITY OF SPRING LAKE PARK**

2024 Bl	JDGET BREAKDOWN OF REVENUES:						
			2022 2023			2024	
			ACTUAL		BUDGET		BUDGET
TAX LE	<u>VY:</u>						
31010	Current Taxes (Includes Fiscal Disparities) Anoka & Ramsey Counties	\$	3,474,341.88	\$	3,685,047	\$	3,809,982
31020 31910	Delinquent Taxes Received Penalties & Interest	\$ \$	17,662.64 4,347.74				
INTERG	SOVERNMENTAL REVENUE:						
STATE:	<u>.</u> -						
33401	Local Government Aid	\$	551,424.00	\$	565,157	\$	771,720
33404	PERA Increase Aid (phased out 6/30/20)	\$	-	\$	-	\$	
33416	Police Training Reimbursement	\$	8,118.54	\$	25,000	\$	10,000
33421	Insurance Premium-Police (Based on the portion we pay into PERA benefits)	\$	98,494.92	\$	95,000	\$	95,000
35101	Court Fines	\$	26,868.25	\$	40,000	\$	45,000
<u>PERMIT</u>	(Anoka Co-State disburses funds)  TAND LICENSES:						
32110	Liquor,Wine,Non-Intox & Club Lic	\$	41,126.63	\$	25,960	\$	31,827
32111	Off-Sale Liquor	\$	-1,120.00	\$	310	\$	310
32178	Pawn Investigation Fee	\$	100.00	Ψ.	0.0	\$	-
32179	Pawn Shop Licenses & Investigation Fee	\$	6,252.00	\$	6,252	\$	6,252
32180	Cigarette,Dance,Used Car & Misc	\$	12,300.00	\$	6,000	\$	6,000
32181	Sign Permits	\$	8,498.25	\$	5,500	\$	5,500
32208	Contractors Licenses	\$	12,192.66	\$	8,500	\$	8,500
32210	Building Permits	\$	73,943.90	\$	75,000	\$	75,000
32211	Building Permit Surcharges	\$	2,722.27	\$	5,000	\$	5,000
32215	Demolition Permit	\$	875.52	\$	-	\$	-
32230	Plumbing Permits	\$	9,418.30	\$	5,000	\$	5,000
32231	Plumbing Permit Surcharges	\$	146.60	\$	500	\$	500
32232	Heating & A/C Symphograph	\$	13,038.57	\$	10,000	\$	10,000
32233	Heating & A/C Surcharges	\$	237.06	\$	1,000	\$	1,000
32240 32260	Dog and Cat Registrations Certificates of Occupancy	\$ \$	1,041.00 2,800.00	\$ \$	400 3,000	\$ \$	400 3,000
32261	Vacant Property Registration	\$	2,000.00	φ \$	2,000	\$	2,000
32262	Solicitors Licenses	\$	-	\$	-	\$	_,000

2024 BUDGET	<b>BREAKDOWN</b>	<b>OF REVENUES:</b>
ZUZ4 DUDGET	DREANDOWN	OF REVENUES.

2024 BU	DGET BREAKDOWN OF REVENUES:					
·			2022	2023		2024
			ACTUAL	BUDGET	В	UDGET
CHARGE	ES FOR CURRENT SERVICES:					
34102	Zoning Letters	\$	500.00	\$ 200	\$	200
34103	SUP, Zoning, Var. & Subd.	\$	7,900.00	\$ 5,500	\$	5,500
34104	Plan Review Fees	\$	25,902.49	\$ 40,000	\$	40,000
34105	Sale of Maps, Documents, Copies	\$	47.00	\$ 300	\$	300
34107	Assessment Searches	\$	-	\$ 100	\$	100
34108	Admin. SAC Charges	\$	595.00	\$ 100	\$	100
34109	Filing Fees	\$	105.00	\$ -	\$	60
34110	Admin Fees (Tax Stmts)		(125.00)	Ψ	\$	-
34111	Adm. Gambling Fees	\$ \$	38,300.00	\$ 39,449	\$	41,027
34115	Gun Range Facility Use	\$	-	\$ 375	\$	375
34117	Facility Room Rental	\$	100.00	\$ 500	\$	500
34201	Police & Fire Alarms	\$	7,625.00	\$ 2,000	\$	3,500
						•
34202	Police Reports	\$	1,245.00	\$ 500	\$	500
34204	Rental Housing Registration	\$	101,802.50	\$ 102,900	\$	103,300
34205	Right Of Way Applications	\$	-	\$ 2,000	\$	2,000
MISCELL	_ANEOUS REVENUES:					
34801	Insurance Dividends	\$	12,819.00	\$ 10,000	\$	12,500
34949	Restitution	\$	1,332.69	\$ -	\$	-
34950	Refund and Reim	\$	40,911.09	\$ 5,000	\$	7,500
35102	Adm. Offense Fines	\$	52,255.58	\$ 25,000	\$	35,000
35347	Traffic Education Program-GF share	\$	-	\$ -	\$	-
35348	Property Room Revenue	\$	219.19	\$ 500	\$	500
35349	MN Driving Diversion Program	\$	600.00	\$ 750	\$	750
35350	Detox Transportation Reim	\$	-	\$ 200	\$	200
36200	Misc Revenues	\$	-	\$ -	\$	-
36201	Solar Energy Credits - Xcel	\$ \$	23,078.77			
36210	Interest Earned	\$	(64,861.52)	\$ 10,000	\$	10,000
36230	Contributions Private	\$	22,200.00	,	•	•
36901	ISD 16 - Liaison Officer	\$	149,956.35	\$ 80,165	\$	97,807
39100	Reimbursement for Admin Services	\$	375.00	\$ -	\$	-
39101	Recycle Park Program	\$	-	\$ -	\$	-
INTERFL	IND TRANSFERS:					
39200	Other Transfers	\$	_	\$ -	\$	_
39200	Transfer from Other Funds		-	\$ -	<b>¢</b>	_
39201	Transfer from Public Utilities	\$ ¢	- 52 724 00		Φ	F7 002
		\$	53,731.00	\$ 55,342	\$	57,002
39203	Transfer from Liquor Fund	\$	25,000.00	\$ 25,000	\$	2.000
39205	Transfer from TIF #6-1 (begin taxes payable 2020)	\$	3,000.00	\$ 3,000	\$	3,000
39206	Transfer from Recycling Fund	\$	3,000.00	\$ 3,500	\$	4,000
39207	Transfer from Recreation	\$	62,500.00	\$ 62,500	\$	62,500
39XXX	Transfer from Public Safety Aid	\$	-	\$ -	\$	30,000

TO:	ΤΔΙ	2024	RF\	/FN	LIFS

4,936,064.87	\$ 5,039,507	\$ 5,410,212

GENERAL FUND-MAYOR & COUNCIL	2019	2020	2021	2022	2023	2024
ACCT # DESCRIPTION	ACTUAL	ACTUAL	ACTUAL	ACTUAL	BUDGET	BUDGET
101-41110-1030 ELECTED OFFICIALS	29,955.53	31,294.56	31,294.56	31,294.56	31,297	31,297
101-41110-1211 D.C.P./P.E.R.A.	1,198.53	1,266.84	1,266.84	1,266.84	1,565	1,565
101-41110-1220 FICA & MEDICARE	2,291.56	2,394.00	2,394.00	2,394.00	2,394	2,394
101-41110-1510 WORK COMP INSURANCE	0.00	0.00	6.84	0.00	70	70
101-41110-2100 OPERATING SUPPLIES	580.43	330.32	0.00	33.98	500	500
101-41110-3310 TRAVEL EXPENSE	278.28	142.02	51.74	65.13	500	500
101-41110-3500 PRINTING & PUBLISHING	532.15	698.77	2,042.55	1,339.71	1,950	1,550
101-41110-4300 CONFERENCE & SCHOOLS	425.00	1,036.00	95.00	1,050.00	3,000	5,470
101-41110-4330 DUES & SUBSCRIPTIONS	13,106.00	16,534.00	14,755.00	12,725.00	15,344	16,139
101-41110-4000 CONTRACTUAL SERVICES	0.00	2,200.00	2,700.00	2,905.00	5,040	5,040
101-41110-4955 DISCRETIONARY FUND	1,189.61	2,078.74	925.00	3,294.28	11,550	12,050
TOTAL MAYOR & COUNCIL	49,557.09	57,975	55,531.53	56,368.50	73,210	76,575

## **CITY OF SPRING LAKE PARK**

Page E-1.1

2024 E	24 BUDGET BREAKDOWN OF EXPENDITURES:					rage L-1.1						
						2022		2023		2024		
CITY C	COUNCIL-41110					ACTUAL	В	UDGET	В	JDGET		
1030	SALARIES				\$	31,294.56	\$	31,297	\$	31,297		
	a) Mayor		\$	7,453								
	b) Councilmembers		\$	23,844								
1211	PERA				\$	1,266.84	\$	1,565	\$	1,565		
	a) Defined Contributio	n Plan										
1220	FICA & MEDICARE EN	MPLOYER CONTRIB	UTION		\$	2,394.00	\$	2,394	\$	2,394		
	a) FICA	(6.2% x \$31,297)	\$	1,940								
	b) Medicare	(1.45% x \$31,297)	\$	454								
4=40	WORKERIO GOMBENI	` • • <del>- •</del> • • • • • • • • • • • • • • • • • •			•		•	70	•			
1510	WORKER'S COMPEN	SATION			\$	-	\$	70	\$	70		
2100	OPERATING SUPPLIE	S			\$	33.98	\$	500	\$	500		
	a) Logo Apparel		\$	250								
	b) Business Cards & I. [	). Badges	\$	150								
	c) Miscellaneous		\$	100								
3310	TRAVEL EXPENSE				\$	65.13	\$	500	\$	500		
3500	PRINTING & PUBLISH	IING			\$	1,339.71	\$	1,950	\$	1,550		
3300	a) Ordinances & Resol		\$	1,200	Ψ	1,339.71	Ψ	1,930	Ψ	1,330		
	b) Special Meetings, et		\$	100								
	c) Assessment Notices		\$	100								
	d) Legal Notices		\$	150								
4300	CONFERENCES & SC				\$	1,050.00	\$	3,000	\$	5,470		
	a) LMC Annual Conference		\$	3,550								
	b) Conference for New	•	\$	-								
	c) Conference for Expe		\$	1,050								
	d) LMC Legislative Con		\$	250								
	e) MN Mayor's Associ		\$	250								
	f) Anoka County Local g) Miscellaneous	Officials Meeting	\$ \$	120 250								
	g) Miscellatieous		Ş	230								
4330	DUES & SUBSCRIPTION	ONS			\$	12,725.00	\$	15,344	\$	16,139		
	a) LMC Dues		\$	8,499								
	b) North Metro Mayor	S	\$	2,746								
	c) MN Mayors Assn		\$	30								
	d) Metro Cities		\$	3,264								
	e) Anoka Co. Econ Dev	. Initiative	\$	410								
	f) Suburban Rate Auth	ority	\$	940								
	g) North Trunk Hwy 65	Coalition	\$	250								

				2022		2023		2024
CITY C	CITY COUNCIL-41110 (CON'T)			 ACTUAL		BUDGET		UDGET
4000	CONTRACTUAL SERVICES			\$ 2,905.00	\$	5,040	\$	5,040
	a) Board/Commission Stipends (\$30/mtg)							
4955	DISCRETIONARY FUNDS			\$ 3,294.28	\$	11,550	\$	12,050
	a) Memorials	\$	250					
	b) Retreat/Workshop Expenses	\$	1,000					
	c) Parade Candy/Parade Banner	\$	800					
	d) Council Discretionary	\$	10,000					
	TOTAL CITY COUNCIL			\$ 56,368.50	\$	73,210		76,575

GENERAL FUND-ADMINISTRATION	2019	2020	2021	2022	2023	2024
ACCT # DESCRIPTION	ACTUAL	ACTUAL	ACTUAL	ACTUAL	BUDGET	BUDGET
101-41400-1010 FULL TIME EMPLOYEES	317,153.41	287,608.42	255,093.29	309,529.60	330,493.00	330,493.00
101-41400-1050 VACATION BUY BACK	2,881.24	785.58	5,203.14	6,463.82	5,000.00	6,000.00
101-41400-1210 PERA CONTRIBUTION	24,062.96	21,633.58	19,151.09	22,339.81	24,787.00	24,787.00
101-41400-1220 FICA & MEDICARE	24,449.50	22,206.90	19,020.32	22,238.35	25,666.00	25,743.00
101-41400-1300 HEALTH-DENTAL INS	56,449.24	45,804.11	42,063.89	49,036.16	57,506.00	61,625.00
101-41400-1313 LIFE INSURANCE	228.24	196.18	163.28	187.60	200.00	200.00
101-41400-1510 WORK COMP INSURANCE	1,000.00	1,000.00	1,349.24	1,442.19	2,980.00	3,088.00
101-41400-2000 OFFICE SUPPLIES	4,398.60	2,338.03	2,414.33	3,174.52	2,800.00	3,050.00
101-41400-2030 PRINTED FORMS	926.07	2,042.19	1,293.92	1,639.28	2,025.00	1,925.00
101-41400-2100 OPERATING SUPPLIES	577.57	1,135.92	285.01	472.35	1,090.00	615.00
101-41400-2220 POSTAGE	2,002.82	5,146.24	6,476.88	2,287.66	3,057.00	2,706.00
101-41400-3210 CELL TELEPHONE	595.48	839.59	1,694.07	597.80	650.00	625.00
101-41400-3310 TRAVEL EXPENSE	3,403.21	2,745.99	3,195.76	3,273.00	3,500.00	3,500.00
101-41400-3410 EMPLOYMENT ADVERTISING	267.00	0.00	0.00	55.00	0.00	0.00
101-41400-3500 PRINTING & PUBLISHING	0.00	32.25	53.75	300.39	250.00	300.00
101-41400-3550 COUNTY SERVICE FEES	17.43	1,390.51	1,435.01	1,536.08	1,550.00	1,550.00
101-41400-4050 MAINT AGREEMENT	9,084.17	11,992.23	11,044.64	5,650.16	10,456.00	18,850.00
101-41400-4300 CONFERENCE & SCHOOLS	6,606.60	1,585.00	2,272.42	3,675.50	6,335.00	6,335.00
101-41400-4330 DUES & SUBSCRIPTIONS	1,448.10	1,408.17	1,708.58	1,590.48	1,600.00	1,505.00
101-41400-4350 BANK FEES	0.00	1,820.56	1,658.72	1,942.04	1,700.00	2,000.00
101-41400-4390 US BANK CC REBATE	(3,272.82)	(165.55)	(476.98)	(538.68)	0.00	0.00
101-41400-4500 CONTRACTUAL SERVICES	3,369.72	5,807.28	5,247.95	4,650.26	8,790.00	5,966.00
101-41400-5000 CAPITAL OUTLAY	0.00	108.60	0.00	0.00	0.00	0.00
TOTAL ADMINISTRATION	455,648.54	417,461.78	380,348.31	441,543.37	490,435	500,863

<u> 2024 D</u>	2024 BUDGET BREAKDOWN OF EXPENDITURES:												
					2022	2023	2024						
ADMIN	ISTRATION-41400				ACTUAL	BUDGET	BUDGET						
4040	CALADIEC *2022 Colorina			Φ.	000 500 00	000 400	222 422						
1010	SALARIES *2023 Salaries	•	000 507	\$	309,529.60	330,493	330,493						
	a) Full time Salaries	\$	328,567										
	b) Administrator's Deferred Comp. Contrib.	\$	1,200										
1050	VACATION BUY BACK			\$	6,463.82	5,000	6,000						
1050	VACATION BUT BACK			Φ	0,403.02	5,000	6,000						
1210	PERA EMPLOYER CONTRIBUTION			\$	22,339.81	24,787	24,787						
	a) Coordinated 7.5% \$ 330,493			¥	22,000.01	21,101	,. 0.						
	a) 000,100												
1220	FICA & MEDICARE EMPLOYER CONTRIBUTION			\$	22,238.35	25,666	25,743						
	a) FICA 6.2% \$ 336,493	\$	20,863		,	,	,						
	b) Medicare 1.45% \$ 336,493	\$	4,880										
	,	·	,										
1300	HEALTH & DENTAL INSURANCE/H.S.A			\$	49,036.16	57,506	61,625						
						_							
1313	PRUDENTIAL LIFE INSURANCE			\$	187.60	200	200						
1510	WORKER'S COMPENSATION			\$	1,442.19	2,980	3,088						
	a) Premium	\$	2,088										
	b) Deductible	\$	1,000										
						_							
2000	OFFICE SUPPLIES			\$	3,174.52	2,800	3,050						
	a) Copy/Computer/FAX Paper	\$	750										
	b) Office Supplies	\$	900										
	c) Toner (B&W, Color)	\$	1,250										
	d) Calendars	\$	150										
						_							
2030	PRINTED FORMS			\$	1,639.28	2,025	1,925						
	a) Checks/Envelopes	\$	400										
	b) Minute Books (2)	\$	225										
	c) Stationery/Envelopes	\$	700										
	d) Business Cards	\$	400										
	e) Misc. Printing	\$	400										
2400	ODEDATING SUDDI IES			<b>ው</b>	470 OF	1 000	645						
2100	OPERATING SUPPLIES  a) Dog/Cat Receipt Books & Tags	Ļ	150	\$	472.35	1,090	615						
	,	\$ ¢											
	b) Batteries b) IMC City Official Directory	\$ ¢	250 65										
	<ul><li>b) LMC City Official Directory</li><li>c) Miscellaneous</li></ul>	\$ \$	65 150										
	c) wiscellaneous	Ş	120										

					2022	2023	2024	
<b>ADMIN</b>	ISTRATION-41400 (CON'T)				ACTUAL	BUDGET	BUDGET	
							<u>.</u>	
2220	POSTAGE			\$	2,287.66	3,057	2,706	
	a) Postage	\$	1,800					
	b) Monthly Meter Rental	\$	538					
	(\$44.84 x 12)							
	c) Maintenance Agreement	\$	368					
3210	CELL PHONE			\$	597.80	650	625	
3310	TRAVEL EXPENSE			\$	3,273.00	3,500	3,500	
	a) Staff Mileage	\$	400					
	b) Administrator's Car Allowance \$250/mo	\$	3,000					
3410	EMPLOYMENT ADVERTISING			\$	55.00	0	0	
3500	PRINTING & PUBLISHING			\$	300.39	250	300	
3550	COUNTY FEE FOR SERVICE			\$	1,536.08	1,550	1,550	
	a) Special Assessment & TNT Charges							
	1) Anoka County	\$	1,500					
	2) Ramsey County	\$	50					
4050	MAINTENANCE AGREEMENTS			\$	5,650.16	10,456	18,850	
	a) Copy Machine Maintenance	\$	3,100					
	b) BSA - Service Fees/Support	\$	12,650					
	c) Document Imaging (Laser Fiche)	\$	2,600					
	d) Copy-overage	\$	500					
4300	CONFERENCES & SCHOOLS			\$	3,675.50	6,335	6,335	
	a) MCMA Annual Conf.	\$	750					
	b) MCFOA Annual Conf./Meetings	\$	700					
	c) ICMA Training	\$	1,600					
	d) LMC Annual Conference	\$	885					
	e) MCFOA Advanced Institute	\$	700					
	f) Municipals Banquets (1 per year)	\$	250					
	g) LMC Loss Control Workshop	\$	100					
	h) MN GFOA Conference	\$	600					
	i) Miscellaneous	\$	750					

\$ 441,543.37

\$490,435

500,863

#### **2024 BUDGET BREAKDOWN OF EXPENDITURES:**

**TOTAL ADMINISTRATION** 

			2022	2023	2024	
<u>ADMIN</u>	NISTRATION-41400 (CON'T)			 ACTUAL	BUDGET	BUDGET
4330	DUES & SUBSCRIPTIONS			\$ 1,590.48	1,600	1,505
	a) ICMA	\$	800			
	b) Municipals	\$	25			
	c) Sam's Club	\$	50			
	d) MCFOA	\$	100			
	e) MN GFOA	\$	70			
	f) Zip 4 Directories	\$	50			
	g) MCMA	\$	170			
	h) Notary Renewal	\$	140			
	i) IPMA-HR	\$	100			
4350	BANK FEES			\$ 1,942.04	1,700	2,000
4390	US BANK CREDIT CARD REBATE			\$ (538.68)		
4500	CONTRACTUAL SERVICES			\$ 4,650.26	8,790	5,966
	a) Shredding Service	\$	746			
	b) Northland Securities  Continuing Disclosure Reports	\$	645			
	c) City Code Self-Publication License	\$	2,200			
	d) Pre-employment Drug Testing	\$	100			
	e) Strategic Insights (CIP Software)	\$	775			
	e) Contingency	\$	1,500			
	e) Contingency	Ą	1,500			
5000	CAPITAL OUTLAY			\$ -		

GENERAL FUND-ASSESSOR ACCT # DESCRIPTION	2019 ACTUAL	2020 ACTUAL	2021 ACTUAL	2022 ACTUAL	2023 BUDGET	2024 BUDGET
101-41500-4000 CONTRACTUAL SERVICES	37,042.40	37,360.00	37,615.00	37,785.00	38,000	39,140
TOTAL ASSESSOR	37,042.40	37,360.00	37,615.00	37,785.00	38,000	39,140

		2022	2023	2024
ASSES	SSOR-41500	ACTUAL	BUDGET	BUDGET
4000	CONTRACTUAL SERVICES	\$ 37,785.00	\$ 38,000	\$ 39,140

a) Kenneth A. Tolzmann Contract

GENERAL FUND-AUDIT & ACCTG SERV ACCT # DESCRIPTION	2019 ACTUAL	2020 ACTUAL	2021 ACTUAL	2022 ACTUAL	2023 BUDGET	2024 BUDGET
101-41540-3010 AUDIT & ACCTG SERVICES	12,012.50	8,062.50	11,425.00	11,950.00	12,425	13,400
TOTAL AUDIT & ACCTG SERV	12,012.50	8,062.50	11,425.00	11,950.00	12,425	13,400

#### Page E-4.1

#### **2024 BUDGET BREAKDOWN OF EXPENDITURES:**

#### **AUDIT & FINANCIAL-41540**

#### 3010 AUDIT EXPENSE

a) Expense breakdown General Fund - 50% Public Utilities - 50%

	2022		2023		2024
	ACTUAL	В	UDGET	BUDGET	
\$	11,950.00	\$	12,425	\$	13,400

GENERAL FUND-I.T. SERVICES ACCT # DESCRIPTION	2019 ACTUAL	2020 ACTUAL	2021 ACTUAL	2022 ACTUAL	2023 BUDGET	2024 BUDGET
101-41600-4000 CONTRACTUAL SERVICES	49,079.16	62,387.73	65,225.63	57,052.44	62,689	64,928
TOTAL I.T. SERVICES	49,079.16	62,387.73	65,225.63	57,052.44	62,689	64,928

IT DE	I T DEPARTMENT-41600				2022 2023 ACTUAL BUDGET		2024 JDGET
4000	CONTRACTUAL SERVICES		\$ 57,052.44	\$	62,689	\$	64,928
	a) IT Services (Computer Integration Technologies)	\$30,120					
	b) High Speed Internet (\$346/month)	\$4,152					
	c) Constant Contact (\$45/month)	\$540					
	d) Domain Hosting/SSL	\$1,000					
	e) Exchange Subscription (\$8/mo/user @ 44 users)	\$4,752					
	f) Office 365 Subscription (\$12/mo/user @ 29 users)	\$4,176					
	f) Zix encrypted e-mail (\$75/yr/user @ 29 users)	\$2,175					
	g) Off-site backup (City)	\$600					
	h) Datto off-site backup (PD)	\$8,640					
	i) Agenda Management System	\$3,800					
	j) Website Update	\$2,573					
	k) Anoka County Connect (\$75/month)	\$900					
	k) Miscellaneous	\$1,500					

GENERAL FUND-LEGAL FEES ACCT # DESCRIPTION	2019 ACTUAL	2020 ACTUAL	2021 ACTUAL	2022 ACTUAL	2023 BUDGET	2024 BUDGET
101-41610-3040 LEGAL SERVICES	99,962.43	113,796.42	103,123.34	103,305.97	122,500	122,500
TOTAL LEGAL FEES	99,962.43	113,796.42	103,123.34	103,305.97	122,500	122,500

Page E-6.1
------------

	2022	2023	2024
LEGAL FEES-41610	ACTUAL	BUDGET	BUDGET
3040 ATTORNEY FEES	\$ 103,305.97	\$ 122,500	\$ 122,500

a) Civil	9%
b) Criminal	85%
c) Special Projects	6%

GENERAL FUND-E ACCT #	ENGINEERING DESCRIPTION	2019 ACTUAL	2020 ACTUAL	2021 ACTUAL	2022 ACTUAL	2023 BUDGET	2024 BUDGET
101-41710-3030	ENGINEERING SERVICES	2,500.81	8,366.00	2,716.50	2,980.64	6,500	6,500
TOTAL ENGINEER	RING FEES	2,500.81	8,366.00	2,716.50	2,980.64	6,500	6,500

Pag	e	E.	7	.1

	20	022	2023	2024
ENGINEERING FEES-41710	AC	ΓUAL	BUDGET	BUDGET
3030 ENGINEERING FEES	\$ 2	,980.64 \$	6,500	\$ 6,500

GENERAL FUND-PLANNING & ZONING ACCT # DESCRIPTION	2019 ACTUAL	2020 ACTUAL	2021 ACTUAL	2022 ACTUAL	2023 BUDGET	2024 BUDGET
101-41720-2100 OPERATING SUPPLIES	18.29	19.27	0.00	10.89	100	100
101-41720-2220 POSTAGE	(8.92)	71.00	40.28	0.00	100	100
101-41720-3500 PRINTING & PUBLISHING	139.76	80.63	37.63	37.63	300	300
101-41720-4000 PLANNER FEES	469.65	517.25	3,511.75	1,516.31	1,500	2,000
TOTAL PLANNING & ZONING	618.78	688.15	3,589.66	1,564.83	2,000	2,500

PLANNING & ZONING-41720		 2022 ACTUAL		2023 BUDGET		2024 BUDGET	
2100	OPERATING SUPPLIES  a) Name Plates  b) Letterhead/Envelopes	\$ 10.89	\$	100	\$	100	
2220	POSTAGE	\$ -	\$	100	\$	100	
3500	PRINTING & PUBLISHING  a) Public Notices (Property Owners)  b) Official Notices (Newspapers)	\$ 37.63	\$	300	\$	300	
4000	PLANNER FEES	\$ 1,516.31	\$	1,500	\$	2,000	
	<b>TOTAL PLANNING &amp; ZONING</b>	\$ 1,564.83	\$	2,000	\$	2,500	

GENERAL FUND-GOVERNM		2019	2020	2021	2022	2023	2024
ACCT # DESCRIPT	ION	ACTUAL	ACTUAL	ACTUAL	ACTUAL	BUDGET	BUDGET
404 44040 4040 - 51111 - 7115	-1401 07/220	45.040.00	5.047.04	40.040.00	47.050.00	47.557	47.557
	EMPLOYEES	15,648.38	5,317.34	16,613.99	17,252.83	17,557	17,557
101-41940-1013 OVERTIME		1,052.83	510.31	370.47	689.57	0	0
101-41940-1020 ON CALL SA	LARIES	233.46	735.08	421.51	436.42	0	500
101-41940-1050 VACATION I	BUY BACK	150.64	310.34	319.64	329.38	400	400
101-41940-1210 PERA CONT	RIBUTION	1,269.92	505.11	1,305.13	1,382.07	1,317	1,317
101-41940-1220 FICA & MED	ICARE	1,280.46	513.57	1,328.81	1,408.97	1,375	1,413
101-41940-1300 HEALTH-DE	NTAL INS	2,598.16	(552.68)	2,101.86	2,172.34	2,947	3,173
101-41940-1313 LIFE INSUR	ANCE	12.48	5.26	12.48	12.48	13	13
101-41940-1510 WORK COM	P INSURANCE	0.00	0.00	113.13	0.00	1,052	1,040
101-41940-2100 OPERATING	SUPPLIES	10,012.48	11,104.42	10,613.17	14,295.53	10,000	11,000
101-41940-2200 REPAIR & M	AINTENANCE	14,129.89	20,861.26	10,662.77	20,046.89	12,000	12,000
101-41940-2225 LANDSCAPE	MATERIALS	0.00	0.00	0.00	0.00	0	0
101-41940-2280 UNIFORM A	LLOWANCE	125.00	143.74	143.74	156.24	750	900
101-41940-3210 TELEPHONE	& SERVICE	6,372.22	6,987.69	7,101.38	9,840.31	9,300	9,300
101-41940-3810 ELECTRIC U	JTILITIES	29,979.51	22,709.98	33,039.47	31,431.28	23,000	24,000
101-41940-3830 GAS UTILITI	ES	16,277.57	13,291.64	14,445.94	26,546.94	24,000	24,000
101-41940-3841 RUBBISH RI	EMOVAL	3,485.81	4,129.35	4,449.24	4,855.78	4,300	4,800
101-41940-4000 CONTRACT	JAL SERVICES	4,987.71	5,026.51	18,873.88	5,054.80	9,465	5,000
101-41940-5000 CAPITAL OL	JTLAY	0.00	0.00	0.00	0.00	0	0
101-41940-7000 GOV'T BLD	REPL FUND	9,264.00	9,428.00	11,688.00	12,667.00	11,748	14,552
TOTAL GOVERNMENT BUILD	DING	116,880.52	101,026.92	133,604.61	148,578.83	129,224	130,965

<u>2024 B</u>	UDGET BREAKDOWN	OF E	(PENDITURES:						
00)/5		40.40					2022	2023	2024
GOVE	RNMENT BUILDINGS-4	<u> 1940</u>					ACTUAL	BUDGET	BUDGET
1010	<b>SALARIES *2023 Sala</b> a) 1 - 25%	aries				\$	17,252.83	17,557	17,557
1013	OVERTIME					\$	689.57		0
1020	ON CALL SALARIES					\$	436.42		500
1050	VACATION BUY BAC	K				\$	329.38	400	400
1210	PERA EMPLOYER CO	ONTRI	BUTION			\$	1,382.07	1,317	1,317
	a) Coordinated 7.5%		17,557			•	.,	,,,,,,,	1,2 11
1220	FICA & MEDICARE EI	MPLO	YER CONTRIBUTION	1		\$	1,408.97	1,375	1,413
	a) FICA 6.2%	\$	18,457	\$	1,145				
	b) Medicare 1.45%	\$	18,457	\$	268				
1300	HEALTH & DENTAL II	NSUR	ANCE/H.S.A			\$	2,172.34	2,947	3,173
1313	PRUDENTIAL LIFE IN	ISURA	ANCE			\$	12.48	13	13
1510	WORKER'S COMPEN	SATIO	)N			\$	_	1,052	1,040
1010	a) Premium		<b>211</b>	\$	1,040	Ψ		1,002	1,040
	b) Deductible			\$	-				
	-,			•					
2100	OPERATING SUPPLIE	ES				\$	14,295.53	10,000	11,000
	a) Paper Products								
	b) Cleaning Supplies								
	c) Biohazard Clean Up	Kits							
	d) Mat Cleaning Service	ce							
						•	00 040 00	40.000	40.000
2200	REPAIR & MAINTENA	ANCE		۸.	F20	\$	20,046.89	12,000	12,000
	<ul><li>a) Irrigation System</li><li>b) Plbg./Electrical</li></ul>			\$ \$	538 2,322				
	c) General Bldg. Repai	ir/Mai	nt	\$ \$	6,890				
	d) Annual Fire Ext. Ma		116.	\$	750				
	e) Test Fire Sprinklers		th Garage	\$	500				
	f) Gun Range-Service		•	\$	1,000				
2225	LANDSCAPE MATER	IALS				\$	-		
	_, Joju E MATER					Ψ			
2280	UNIFORMS					\$	156.24	750	900
	a) Uniforms Allowance	e per c	contract	\$	800				
	b) T-Shirts			\$	100				

GOVE	RNMENT BUILDING-41940 (CON'T)			 2022 ACTUAL	2023 BUDGET	2024 BUDGET
3210	TELEPHONE SERVICE			\$ 9,840.31	9,300	9,300
3810	ELECTRIC SERVICE  a) Bulletin Board  b) Security Lighting  c) City Offices  d) Public Works Building			\$ 31,431.28	23,000	24,000
3830	GAS UTILITIES  a) Public Works Building  b) City Hall			\$ 26,546.94	24,000	24,000
3841	<ul><li>RUBBISH REMOVAL</li><li>a) Rubbish Removal</li><li>b) Anoka County Solid Waste Mgmt Fee</li></ul>	\$ \$	3,950 850	\$ 4,855.78	4,300	4,800
4000	contractual services  a) Pest Control  b) Safety Consultant  c) Security Camera Maintenance	\$ \$ \$	535 640 3,825	\$ 5,054.80	9,465	5,000
5000	CAPITAL OUTLAY			\$ -		
7000	GOVERNMENT BUILDING REPLACEMENT FUNI \$ 116,413	D		\$ 12,667.00	11,748	14,552
	TOTAL GOVERNMENT BUILDINGS			\$ 148,578.83	\$ 129,224	130,965

GENERAL FUND ACCT#	-POLICE PROTECTION DESCRIPTION	2019 ACTUAL	2020 ACTUAL	2021 ACTUAL	2022 ACTUAL	2023 BUDGET	2024 BUDGET
404 40400 4040	FULL TIME EMPLOYEES	4 440 000 00	4.000.047.40	4 470 745 00	4 404 000 50	4 400 074	4 000 405
101-42100-1010	FULL TIME EMPLOYEES	1,119,092.69	1,038,647.10	1,172,745.00	1,134,803.52	1,198,674	1,229,195
101-42100-1013	OVERTIME	81,582.70	30,372.88	100,369.04	98,742.34	97,000	97,000
101-42100-1050	VACATION BUY BACK	14,183.96	6,933.16	5,509.13	5,912.57	10,000	10,000
101-42100-1210	PERA CONTRIBUTION	187,485.93	168,926.98	199,707.42	199,485.76	209,079	220,931
101-42100-1220	FICA & MEDICARE	28,324.18	27,160.08	28,124.67	27,784.35	31,866	28,388
101-42100-1300	HEALTH-DENTAL INS	178,793.65	161,903.03	184,560.79	171,772.29	202,459	217,603
101-42100-1313	LIFE INSURANCE	767.40	640.91	721.66	698.33	723	723
101-42100-1510	WORK COMP INSURANCE	45,195.29	42,363.99	57,483.40	61,189.13	84,476	89,296
101-42100-2000	OFFICE SUPPLIES	2,355.83	2,656.22	2,331.98	2,630.25	3,600	3,600
101-42100-2030	PRINTED FORMS	1,166.01	275.91	1,266.96	1,562.05	2,200	2,200
101-42100-2040	RANGE EQUIP & SUPPLIES	7,364.42	7,591.09	9,212.93	8,665.15	9,400	9,400
101-42100-2100	OPERATING SUPPLIES	627.25	1,819.47	3,259.46	6,273.35	6,330	6,330
101-42100-2120	FUEL-LUBRICANTS	17,738.99	13,141.03	19,573.15	25,038.17	30,000	27,500
101-42100-2220	POSTAGE	404.73	298.44	267.03	358.85	1,900	1,500
101-42100-3050	MEDICAL EXPENSE	1,020.57	1,425.60	10,263.00	5,531.00	2,000	3,000
101-42100-3210	CELL TELEPHONES	2,562.88	1,665.92	2,671.23	3,912.27	3,425	3,425
101-42100-3211	DATA SERVICES	29,060.21	28,222.74	28,308.31	36,562.36	37,665	39,105
101-42100-3300	UNIFORM ALLOWANCE	10,431.51	11,804.90	11,817.60	14,361.80	11,730	12,400
101-42100-3310	TRAVEL EXPENSE	1,045.15	520.25	943.26	1,105.19	1,200	1,200
101-42100-3421	800 MHZ RADIO	2,006.00	0.00	106.50	0.00	2,000	0
101-42100-4000	CONTRACTUAL SERVICES	14,810.53	16,819.35	24,141.42	34,708.58	50,083	61,683
101-42100-4050	MAINT AGREEMENT	4,926.82	5,925.71	6,327.41	4,939.24	8,169	8,600
101-42100-4060	AUTO EQUIP REPAIRS	18,923.04	21,085.77	13,946.91	17,496.00	20,000	22,500
101-42100-4070	OTHER EQUIP REPAIRS	685.97	2,066.57	1,968.40	2,474.05	2,500	2,500
101-42100-4300	CONFERENCE & SCHOOLS	10,539.31	10,806.60	9,928.49	14,646.19	30,000	32,500
101-42100-4330	DUES & SUBSCRIPTIONS	1,498.00	1,155.24	1,047.68	1,143.12	1,605	1,895
101-42100-5000	CAPITAL OUTLAY	28,937.14	6,442.50	64,604.13	45,352.07	49,500	56,000
101-42100-7000	TRANSFERS OUT	23,055.97	25,728.65	19,056.50	24,799.42	25,157	18,000
TOTAL POLICE F	PROTECTION	1,834,586.13	1,636,400.09	1,980,263.46	1,951,947.40	2,132,741	2,206,474

c) Business Cards & Letterhead

<u> 2024 D</u>	ODGET BREAKDOWN OF EXPENDITURES.								
					2022		2023		2024
POLIC	E PROTECTION-42100				ACTUAL		BUDGET		BUDGET
1010	SALARIES *2023 Salaries			Φ.	1 124 002 50	φ	1 100 674	¢	4 220 405
1010	a) Officers, Chief & Sergeants	Φ.	1,099,832	Ф	1,134,803.52	Ф	1,190,074	Ф	1,229,195
	b) Record Management Technicians		127,923						
	_	\$							
	c) Terminal Agency Coord (TAC) Special Pay - \$120/month	\$	1,440						
	Special Pay - \$120/month								
1013	OVERTIME			\$	98,742.34	\$	97,000	\$	97,000
1010	a) Officers	\$	82,000	Ψ	00,7 12.0 1	Ψ	01,000	Ψ	01,000
	b) Record Management Technicians	\$	6,000						
	c) City SITE	\$	9,000						
	(Holiday Pay, **Revenue Generating: Safe & S	т.							
	SITE; Non Generating Revenue: Night to Uni		rant,						
	one, won concrating Nevende. Night to on	110)							
1050	VACATION BUY BACK			\$	5,912.57	\$	10,000	\$	10,000
				•	-,	•	,	•	10,000
1210	PERA EMPLOYER CONTRIBUTION			\$	199,485.76	\$	209,079	\$	220,931
	a) PNF <b>17.70%</b> \$ 1,190,832	\$	210,778						
	b) Coordinated 7.5% \$ 135,363	\$	10,153						
	,								
1220	FICA & MEDICARE EMPLOYER CONTRIBU	TION		\$	27,784.35	\$	31,866	\$	28,388
	a) FICA 6.2% \$ 145,363	\$	9,013						
	b) Medicare 1.45% \$ 1,336,195	\$	19,375						
1300	HEALTH & DENTAL INSURANCE/H.S.A			\$	171,772.29	\$	202,459	\$	217,603
1313	PRUDENTIAL LIFE INSURANCE			\$	698.33	\$	723	\$	723
				_		_			
1510	WORKER'S COMPENSATION			\$	61,189.13	\$	84,476	\$	89,296
	a) Premium	\$	86,296						
	b) Deductible	\$	3,000						
2000	OFFICE SUPPLIES			\$	2,630.25	¢	3,600	¢	3,600
2000	a) Ticket Writer Paper			Ψ	2,030.23	Ψ	3,000	Ψ	3,000
	b) Ink Cartridges								
	,								
	c) Printer Paper								
2030	PRINTED FORMS			\$	1,562.05	2	2,200	\$	2,200
2000	a) Mandate Property Receipts			Ψ	1,002.00	Ψ	2,200	Ψ	2,200
	b) Notice of Seizure/Intent to Forfeit								
	) De la company								

POLIC	E PROTECTION-42100 ( CON'T)		 2022 ACTUAL	В	2023 UDGET	2024 JDGET
2040	RANGE EQUIPMENT & SUPPLIES		\$ 8,665.15	\$	9,400	\$ 9,400
	a) Range Rental	\$ 500				,
	b) Ammo (Mandated to use duty ammo)	\$ 5,000				
	c) Targets	\$ 300				
	d) Range Filter	\$ 700				
	e) Gun Cleaning Supplies	\$ 300				
	f) Range Cleaning-Contractor	\$ 1,800				
	g) Range Service Calls-routine maintenance	\$ 800				
2100	OPERATING SUPPLIES		\$ 6,273.35	\$	6,330	\$ 6,330
	a) First Aid Supplies	\$ 200				
	b) Tobacco compliance checks	\$ 100				
	c) Vehicle Registrations	\$ 200				
	d) Vehicle Title Transfers	\$ 60				
	e) Mouth Pieces	\$ 350				
	f) Defib Electrodes \$170x10	\$ 1,700				
	g) Biohazard Clean-Up Kits	\$ 250				
	h) Eyeglasses (Contractual)	\$ 600				
	i) Annual Fire Ext Inspections	\$ 420				
	j) Narcan	\$ 1,050				
	k) Crime Prevention	\$ 1,000				
	I) Miscellaneous	\$ 400				
2120	MOTOR FUELS & LUBRICANTS		\$ 25,038.17	\$	30,000	\$ 27,500
2220	POSTAGE		\$ 358.85	\$	1,900	\$ 1,500
3050	MEDICAL EXPENSES		\$ 5,531.00	\$	2,000	\$ 3,000
	a) Hiring Process-Employee Physical &     Psych Evaluation					
3210	CELL PHONES & AIR CARDS		\$ 3,912.27	\$	3,425	\$ 3,425
	(Aircards-Laptops-Unlimited Data.					
	No throttle down \$5 more x7x12)					
3211	DATA SERVICES		\$ 36,562.36	\$	37,665	\$ 39,105
	a) Mobile Data Quarterly Fee \$450x4	\$ 1,800				
	b) Monthly Mobile Access \$268x12	\$ 3,211				
	c) CJDN Quarterly Fee \$390x4	\$ 1,560				
	d) Netmotion Mobility	\$ 2,500				
	e) Evidence.com/Officer Safety (BWL/Tasers)	\$ 22,264				
	f) Evidence.com/Squad Video Fleet System	\$ 7,770				

f) MN Chief of Police ETI (Sgt's/Chief)

ZUZ-T L	DOCT BREAKBOWN OF EXPENDITORES.				2022		2023		2024
POLIC	E PROTECTION-42100 (CON'T)				ACTUAL	R	UDGET		UDGET
<u>i OLio</u>	ETROTESTION-42100 (OON 1)				AOTOAL		ODOLI		<u> </u>
3300	CLOTHING & PERSONAL EQUIPMENT			\$	14,361.80	\$	11,730	\$	12,400
	a) \$950 x 12	\$	11,400	·	,		,	•	,
	b) Office Staff \$350 x 2	\$	700						
	c) Service Awards	\$	300						
	d) New Officer Setup	\$	2,000						
3310	TRAVEL EXPENSE			\$	1,105.19	\$	1,200	\$	1,200
3421	800 MHZ RADIO			\$	-	\$	2,000	\$	-
4000	CONTRACTUAL SERVICE			\$	34,708.58	\$	50,083	\$	61,683
	a) Shredding Service	\$	600						
	b) Radar Calibration	\$	400						
	c) Public Safety Data System (PSDS)	\$	16,863						
	d) Detox transportation	\$	335						
	e) MN IT	\$	600						
	f) Certified Crime Fighter	\$	1,000						
	g) VCS (P.D. Work Schedule Software-Annual)	\$	1,802						
	h) Interpretative Services	\$	1,500						
	i) SLP Power Program	\$	17,500						
	j) LEXIPOL Policy and Training	\$	9,483						
	k) Maintenance Agreements	\$	1,200						
	I) Fencing Consortium JPA	\$	5,400						
	m) Miscellaneous	\$	5,000						
4050	MAINTENANCE AGREEMENTS			\$	4,939.24	\$	8,169	\$	8,600
	a) Copier & Overages	\$	2,500						
	<ul><li>b) Imaging, Scanner Service Plan &amp; Support (Marco/OPG-3)</li></ul>	\$	1,600						
	c) Speed Trailer-Annual Traffic Suite	\$	4,500						
4060	AUTO EQUIPMENT & REPAIR			\$	17,496.00	\$	20,000	\$	22,500
4070	OTHER EQUIPMENT REPAIR			\$	2,474.05	\$	2,500	\$	2,500
4300	CONFERENCES & SCHOOLS			\$	14,646.19	\$	30,000	\$	32,500
	a) Law Enforcement Training	\$	18,000						
	b) IACP Conference	\$	3,000						
	c) Training per Contract (\$500 x 10; \$1,000 x 2)	\$	7,000						
	d) BCA PTT	\$	1,000						
	e) Records Management Training	\$	1,000						
		_							

\$ 2,500

POLIC	E PROTECTION-42100 (CON'T)			2022 ACTUAL	E	2023 BUDGET	l	2024 BUDGET
4330	DUES & SUBSCRIPTIONS		\$	1,143.12	\$	1,605	\$	1,895
	a) Anoka County Chiefs	\$ 290						
	b) MN Chiefs of Police	\$ 350						
	c) IACP	\$ 380						
	d) Post Board Renewals (\$90x3)	\$ 270						
	e) MN Crime Prevention	\$ 60						
	f) Assn. Of Training Officers	\$ 15						
	g) Sam's Club	\$ 35						
	h) Tri Co Investigation Assoc.	\$ 75						
	i) MOCIC	\$ 250						
	j) PLEAA - Police Tech Membership	\$ 105						
	k) IAPE (Evidence Room)	\$ 65						
5000	CAPITAL OUTLAY		\$	45,352.07	\$	49,500	\$	56,000
	a) Dodge Durango Squad	\$ 40,660						
	b) Tear Down & Rebuild	\$ 14,340						
	c) Squad Graphic's Stripping	\$ 1,000						
7000	TRANSFER OUT		\$	24,799.42	\$	25,157	\$	18,000
	a) Radio Replacement (Fund 243)	\$ 12,000						
	b) Emergency Management (Fund 249)	\$ 2,000						
	c) Animal Control (Fund 250)	\$ 1,000						
	d) Reserves (Fund 103)	\$ 2,500						
	e) Chaplain Program (Fund 103)	\$ 500						
	TOTAL POLICE PROTECTION		\$ 1	,951,947.40	\$	2,132,741		2,206,474

# Spring Lake Park Police Department



## **2023 Staffing Study**

## **Spring Lake Park Police Department**

1301 81<sup>st</sup> Ave Ne. Phone: (763)792-7220

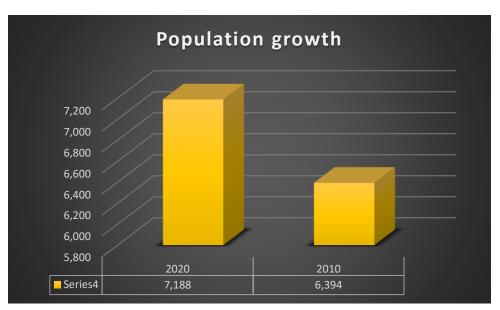
Spring Lake Park, MN 55432 E-mail: records@slpmn.org

## Background

Staffing a police department is a complex, challenge. Many variables must be considered when trying to determine a department's needs. Some of those variables include the amount of time it takes to handle a given call for service the distribution of calls, the nature of the calls, officer-initiated activities, and the expectations of the community. As the Chief of Police, it is my responsibility to look at all of these variables and ensure the Spring Lake Park City Council and our residents are aware of the Department's staffing needs.

The following study is intended to provide the Spring Lake Park City Council with an evaluation of the Department's staffing needs, both current and future. Although there are many ways to conduct a staffing study, there is no industry standard. This is because the process can be somewhat complicated and can include a wide variety of factors. To my knowledge, the Spring Lake Park Police Department has never completed a full staffing analysis. Given my conversation with previous Chief Dave Toth and my knowledge of the police department since 2003, we found that there has not been an addition to the current staffing level since the mid to late 1990's when the school and city added an SRO to the staffing at the police department. Since that time, the City has grown steadily. This has resulted in everincreasing demands on the Police Department to provide critical services to our residents and those who work, visit or travel through our city.

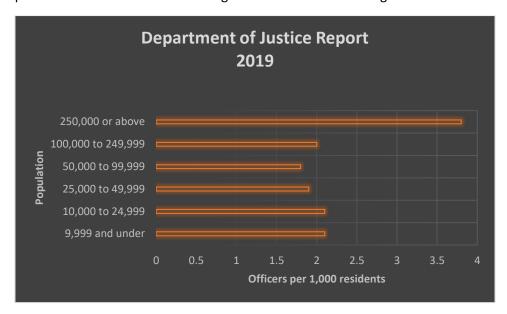
#### U.S. Census Bureau data 2020:



The Met Council's estimated 2040 population for Spring Lake Park is 7,400 residents, predicting steady and stable growth over several decades in the City.

This report includes details on the staffing study we conducted, which utilizes national averages. Before your review of the staffing study, it is important to address one of the most commonly discussed methods for determining staffing levels for law enforcement agencies. This method utilizes basic formula that compares a ratio of population to the number of officers a department needs.

On a periodic basis the Bureau of Justice Statistics (BJS) publishes a "Local Police Departments Report". One aspect of this report is the average ratio of full-time officers per 1,000 residents. The latest BJS report from 2019 shows the following ratios for the Midwest region:



#### Minnesota's average officer per 1,000 has been steady at 1.8 since 2018.

The analysis of officers per capita, as specified in the graph above, utilizes the average ratio as a way to determine how many officers are needed. According to the chart depicted above, jurisdictions that are comparable in size to Spring Lake Park have an average of about 2.1 officers per 1,000 residents. Utilizing this data only, and using 2020 US Census data population of 7,188 residents, the national per capita method indicates we should employ 15 full time sworn officers. If we utilize the Minnesota per capita average of 1.8 officers per 1,000 residents we should employee 13 full time sworn officers.

Although this is an accepted average ratio of officers recognized by BJS, I feel there are more accurate and complete comparisons for determining staffing needs. This is because there are many other factors that should be considered before determining what staffing level is required and appropriate to meet a specific community's needs.

In respond to the BJS analysis, the International Association of Chiefs of Police (IACP) states: "Ratios, such as officers-per-thousand population, are totally inappropriate as a basis for staffing decisions. Accordingly, they have no place in the IACP methodology. Defining patrol staffing allocation and deployment requirements is a complex endeavor which requires consideration of an extensive series of factors and sizeable body of reliable, current data."

Since a lot of people try to use the BJS model as justification for personnel, I thought it would be important to provide this information as an attempt to answer any questions that may arise about the ratio of officers-per-thousand to population.

The staffing study detailed in the remainder of this analysis is a formula that has been used and applied throughout the country and has been found to be very reliable. This formula is based on several averages. For example, the formula also considers the amount of time an officer is actually available for duty. It does this by averaging scheduled days off, holidays, vacation, sick time, etc. The formula also assumes that one third of a police officer's time should be utilized handling calls for service.

Finally, it is important to note that this formula calculates the staffing needs for officers on the street handling calls for service. It does not include administrators or specialists (such as the Investigator position). An important note on our School Resource Officer is that they do help cover the patrol schedule during the summer months from mid-June to the end of August. The majority of the year they are in the school and only assist on patrol when needed. I have included our Sergeants in this formula, but it is important to remember that our Sergeants have many administrative duties on top of assisting with calls for service. Due to their administrative duties, the study counts the two Sergeants as one full-time responding officer on patrol.

## **Analysis**

The following formula utilized to calculate staffing needs is recognized by the International Association of Chiefs of Police (IACP):

#### **Step 1:**

Determine the number of complaints or incidents received and responded to in a year by the Spring Lake Park Police Department. Complaints include all forms of police activity when an officer responded and/or took an official action. Our formula will not include self-initiated traffic stops. Although these calls take up a portion of an officer's day as well as help to enhance the quality of life of our community, they can fluctuate throughout the year. The total calls for service generated by the Spring Lake Park Police Department during the 2022 calendar year were 8,595 calls which includes approximately 2,000 self-initiated traffic stops. These calls for service were taken from the Anoka County Dispatch CAD system.

Utilizing 2022 numbers obtained from an analysis of our Records Management System (RMS) the Spring Lake Park Police Department handled an estimated 7,952 complaints or incidents in 2022. As you can see there is a difference between CAD calls and the RMS system calls. The reason behind this is that the RMS system only records calls for service that an officer spent a specific amount of time on and CAD records all generated calls for service no matter how much time the officer spent on the call. At times, officers will generate a call and close it right away which will not record time spent on the call. The information from the RMS calls we don't see is the time the officer did spend on that dispatch generated CAD call. Examples of

these types of calls are follow ups, child and adult protection calls, officer complaints, etc. For this study I will be using the calls for service from CAD and will be subtracting approximately 2,000 self-initiated traffic stops, bringing our calls for service to 6,500 for the year 2022.

#### Step 2:

Multiply the total complaints or incidents by .75 (45 minutes). It is generally accepted that 45 minutes is the average time necessary to handle a complaint or incident. This includes administrative duties related to that call.

#### **Step 3:**

Multiply by three to add a buffer and time preventative patrol. General experience has shown that about one-third of an officer's time should be spent handling requests for service. Other requirements for servicing police vehicles, personal relief, eating and supervision must be considered. Time for preventative patrol and community policing opportunities must also be taken into consideration. Multiplying by three makes up the unknowns.

#### Step 4:

Divide the product by 3,193.75- the number of hours necessary to staff one basic patrol unit for one year (8.75hoursX365=3,193.75).

According to the application of the IACP formula, it takes 4.58 patrol elements to handle the estimated 6,500 complaints or incidents.

Since officers do not work every day of the year without time off, it is necessary to determine the amount of time an officer is actually on duty. This will allow a determination of the number of officers that are required to staff the patrol elements. A review of the department's benefits, including regular days off, holidays, bereavement, vacation and training days shows an officer is unavailable for patrol duties approximately 48% of the time, we come up with an average of 1,500 hours (see chart below) in which an officer is off duty during this specific time frame.

Leave Time for SLPPD Patrol Shifts								
Category	Time Off (Hours)							
Holiday	80							
Sick Time	96							
Vacation	104							
Training	100							
Regular Days Off	1,120							
Total	1,500							

Since there are 3,193.75 hours necessary to staff one basic officer, this gives an available duty time of 1,693.75 hours. Therefore, to determine how many officers are necessary to staff one patrol element, divide 3,193.75 hours needed for one year, by the number of hours available (3,193.75/1,693.75=1.9). This means that 1.9 officers are required to fill each patrol element. By multiplying the available facto (1.9) by the number of patrol elements, you have the number of patrol officers needed.

The calculations indicate that 9 (8.7) patrol officers are needed to respond to the number of incidents in the City of Spring Lake Park. As a reminder, this number indicates the number of patrol officers needed. It does not include the Chief or any other sworn personnel assigned to duties other than patrol. This would include myself, Investigator Bennek and School Resource Officer Imig. This does include Sergeant Kramer and Sergeant Fiske since they are assigned to patrol division. As stated above due to both of the Sergeants administrative duties I am only counting them as one patrol officer.

Since we are currently allotted a full-time compliment of 8 officers (7 if the Sergeants are not counted as 2 patrol officers) within the Patrol Division this study would indicate we need to hire approximately 2 officers to meet a staffing level of 9 officers within the Patrol Division.

## **Financing**

As you recall, long time Records Technician Lori Brahs retired in November 2022. Since Lori's retirement staff has been evaluating the work load of our full-time records staff. Although at times our records staff can be very busy with work, we have found that the two full-time records technician positions we have is meeting our administrative needs in the Police Department and will for the foreseeable future. We have been able to streamline many

processes in the police department making the transition easier and bringing their overall workload down.

During the 2023 budget process, staff kept the salary and benefits of the Records Technician in the budget, pending the outcome of the staffing study. Based on the outcome of the staffing study, Administrator Buchholtz and I agree that the salary for, a third full-time records technician in the police budget would be better utilized for an addition police officer. We are requesting that the city council authorize the use of the budgeted records tech salary for an additional full-time police officer. The current records tech salary is \$92,880.21 with benefits and a full-time police officer salary at 3 years is \$107,909.55 with benefits. As you can see the difference is \$15,029.34 or a 15% increase for the officer's salary.

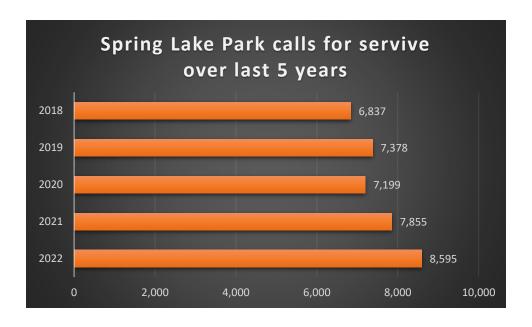
There is a possible funding option in the Governor's public safety spending bill, but as of this date that bill is still making its way through the Legislature. We will keep you informed if any funding from the bill is made available to the City of Spring Lake Park.

## **Conclusion**

Included in this analysis are two methods of determining the current staffing needs of the Spring Lake Park Police Department. As detailed in the first section of this report, the ratio provided by the BJS indicates that the Spring Lake Park Police Department needs a staffing compliment of 13 full-time patrol officers (using the 1.8 ratio); we are currently authorized for 11 full-time positions including the non-patrol sworn officers. It is, however, important to note that although this ratio is accepted by the BJS, we feel as though it is not the most accurate means of determining appropriate staffing levels.

As a result, included in this report is a detailed analysis of the formula utilized by the International Association of Chiefs of Police, which is a recognized professional body representing law enforcement professionals across the county. The results of this formulation indicate that the Spring Lake Park Police Department needs a staffing level of 9 (8.7) full time police officers within the Patrol Division in order to meet service demands.

The last increase in our compliment of full-time police officers was in the mid to late 1990's for an SRO position. To site a simple example of our growth and increase in service, the Spring Lake Park Police Department handled approximately 5,112 calls for service in 2003. In comparison, the Spring Lake Park Police Department handled 8,595 calls for service in 2022 (including traffic stops), which constitutes an approximate increase of 50% in calls for service in that twenty-year time period. Although calls for service will fluctuate from year-to-year, the chart below clearly shows an increase in calls over the last 5 years since 2018.



The benefits of adding an officer are much more significant than just responding to calls for service. An additional officer would help with proactive law enforcement and community outreach, and adds a critical office safety component. Currently, our morning, afternoon, and night officer work a period alone during their shift. With the addition of another officer, the Department will evaluate new schedules that minimize or eliminate officers working alone, keeping our officers and the City safer.

We are respectfully asking for authorization to add one full-time police officer position, thereby increasing our staffing level to 12 full-time police officers' positions including non-patrol divisions.

Thank you for taking the time to consider the proposal to add an additional patrol officer to the Spring Lake Park Police Department. It has and always will be our goal to provide the best public safety services to the City of Spring Lake Park and its residents.

With the compilation of this staffing study, I also recommend that a plan be implemented to conduct an updated staffing study every three years.

Sincerely,

Joshua Antoine

Chief of Police

#### **Resources and Thanks:**

I want to thank the Hollis NH Police Department, Blaine Police Department, Coon Rapids Police Department, Wyoming Police Department and the Ramsey Police Department for sharing their studies and expertise during this process.

For our analysis we relied upon two main sources for direction and research:

- 1.) A Performance-Based Approach to Police Staffing and Allocation by Jeremy M. Wilson and Alexander Weiss of Michigan State University working with the US Department of Justice Office of Community Oriented Policing Services, August, 2012
- 2.) **Budgeting and Staffing** by Hugo McPhee of the Minnesota Bureau of Criminal Apprehension, Management and Staffing, April, 2019.

GENERAL FUND	)-FIRE PROTECTION	2019	2020	2021	2022	2023	2024
ACCT#	DESCRIPTION	ACTUAL	ACTUAL	ACTUAL	ACTUAL	BUDGET	BUDGET
101-42200-4000	CONTRACTUAL SERVICES	220,368.00	230,700	246,252.00	255,120.00	264,095	290,575
101-42200-4935	STATE FIRE AID	0.00	0	0.00	0.00	0	0
101-42200-5000	CAPITAL OUTLAY	29,178.00	63,145	4,080.00	46,410.00	46,410	66,742
101-42200-7000	PERMANENT TRANSFERS OUI_	39,570.60		41,377.00			
TOTAL FIRE PR	OTECTION	289,116.60	293,845.10	291,709.00	301,530.00	310,505	357,317

Page	E-11	.1

FIRE P	FIRE PROTECTION-42200		2023 BUDGET		2024 BUDGET	
4000	FIRE DEPARTMENT CONTRACT	\$ 255,120.00	\$	264,095	\$	290,575
5000	CAPITAL OUTLAY	\$ 46,410.00	\$	46,410	\$	66,742
	TOTAL FIRE PROTECTION	\$ 301,530.00	\$	310,505	\$	357,317

#### **Fire Department Formula Distribution**

Spring Lake Park 8.500% Mounds View 15.500% Blaine 76.000%

<b>EXPE</b>	NSES	2023	2024	Diff		2024
	Payroll					CFD
4210	Chief*	146,841	151,246	4,405	3.00%	
4244	Deputy Chief*	114,702	122,539	7,837	6.83%	
4265	Asst Chief Ops*	108,709	111,970	3,261	3.00%	
4266	Asst Chief EM*	108,709	105,548	(3,161)	-2.91%	
4274	Asst Chief CO*	90,000	108,000	18,000	20.00%	
4271	IT*	88,570	91,227	2,657	3.00%	
4262	BC CO*	88,570	91,227	2,657	3.00%	
4264	Mechanic*	84,100	86,623	2,523	3.00%	
4268	Records Tech*	74,590	76,827	2,237	3.00%	
4260	Training Officer*	70,000	84,000	14,000	20.00%	
4272	MRR*	62,000	68,000	6,000	9.68%	
4270	Fire Tech*	60,000	72,000	12,000	20.00%	
	CO Specialist*	60,000	70,000	10,000	16.67%	
4221	Executive Assistant*	45,139	46,493	1,354	3.00%	
4109	Uniform Allowance*	4,300	4,300	-	0.00%	
4502	Fire Tech - CFD*			-		\$ 70,000
4503	Fire Inspector - CFD*					\$ 76,363
4109	CFD Uniform Allowance*					\$ 600
4279	Overtime	32,000	25,000	(7,000)	-21.88%	
4250	Board of Directors (7)**	13,236	13,633	397	3.00%	
	Unallocated Step	5,875	8,000	2,125	36.17%	
	Total Administrative Payroll	1,257,341	1,336,633	77,167	6.31%	\$ 146,963
	Volunteer Payroll					
4280		28,119	507,238	479,119	1703.90%	
4281	Cleanup**	3,200	3,200	-	0.00%	
4282	Miscellaneous Duty**	741				
4283	Training - Regular Drills**		800	59	7.96%	
4284		4,200	5,000	800	7.96% 19.05%	
	Special Training**	4,200 9,450		800 50	7.96% 19.05% 0.53%	
4285	Special Training** Fire Calls**	4,200	5,000	800	7.96% 19.05%	
4285 4286	Special Training** Fire Calls** Fire Prevention FF**	4,200 9,450	5,000 9,500	800 50	7.96% 19.05% 0.53%	
4285 4286 4287	Special Training** Fire Calls** Fire Prevention FF** Pub Ed. Pay**	4,200 9,450 10,500	5,000 9,500 5,000	800 50	7.96% 19.05% 0.53% -52.38%	
4285 4286 4287 4288	Special Training** Fire Calls** Fire Prevention FF** Pub Ed. Pay** Supplemental Pay - Vol FF Lump Sum	4,200 9,450 10,500 1,575	5,000 9,500 5,000 1,575	800 50 (5,500)	7.96% 19.05% 0.53% -52.38% 0.00% -33.33% 0.00%	
4285 4286 4287 4288 4290	Special Training** Fire Calls** Fire Prevention FF** Pub Ed. Pay** Supplemental Pay - Vol FF Lump Sum Fire Prevention Officers**	4,200 9,450 10,500 1,575 15,000 52,000	5,000 9,500 5,000 1,575 10,000	800 50 (5,500)	7.96% 19.05% 0.53% -52.38% 0.00% -33.33%	
4285 4286 4287 4288 4290 4293	Special Training** Fire Calls** Fire Prevention FF** Pub Ed. Pay** Supplemental Pay - Vol FF Lump Sum Fire Prevention Officers** Pre-Plan Assistance (3)**	4,200 9,450 10,500 1,575 15,000	5,000 9,500 5,000 1,575 10,000	800 50 (5,500)	7.96% 19.05% 0.53% -52.38% 0.00% -33.33% 0.00%	
4285 4286 4287 4288 4290 4293 4295	Special Training** Fire Calls** Fire Prevention FF** Pub Ed. Pay** Supplemental Pay - Vol FF Lump Sum Fire Prevention Officers** Pre-Plan Assistance (3)** Investigation Division**	4,200 9,450 10,500 1,575 15,000 52,000	5,000 9,500 5,000 1,575 10,000 52,000	800 50 (5,500) - (5,000)	7.96% 19.05% 0.53% -52.38% 0.00% -33.33% 0.00% #DIV/0!	
4285 4286 4287 4288 4290 4293	Special Training** Fire Calls** Fire Prevention FF** Pub Ed. Pay** Supplemental Pay - Vol FF Lump Sum Fire Prevention Officers** Pre-Plan Assistance (3)**	4,200 9,450 10,500 1,575 15,000 52,000	5,000 9,500 5,000 1,575 10,000 52,000	800 50 (5,500) - (5,000) - - (1,000)	7.96% 19.05% 0.53% -52.38% 0.00% -33.33% 0.00% #DIV/0! -33.33%	
4285 4286 4287 4288 4290 4293 4295 4298 4303	Special Training** Fire Calls** Fire Prevention FF** Pub Ed. Pay** Supplemental Pay - Vol FF Lump Sum Fire Prevention Officers** Pre-Plan Assistance (3)** Investigation Division** District and Volunteer Chief Monthly Pay' Drive Sim training pay**	4,200 9,450 10,500 1,575 15,000 52,000 3,000 1,000 28,000 1,000	5,000 9,500 5,000 1,575 10,000 52,000 2,000 2,500 30,000 1,000	800 50 (5,500) - (5,000) - (1,000) 1,500 2,000	7.96% 19.05% 0.53% -52.38% 0.00% -33.33% 0.00% #DIV/0! -33.33% 150.00% 7.14% 0.00%	
4285 4286 4287 4288 4290 4293 4295 4298 4303 4310	Special Training** Fire Calls** Fire Prevention FF** Pub Ed. Pay** Supplemental Pay - Vol FF Lump Sum Fire Prevention Officers** Pre-Plan Assistance (3)** Investigation Division** District and Volunteer Chief Monthly Pay* Drive Sim training pay** Miscellaneous Pay**	4,200 9,450 10,500 1,575 15,000 52,000 3,000 1,000 28,000 1,000 25,000	5,000 9,500 5,000 1,575 10,000 52,000 2,000 2,500 30,000	800 50 (5,500) - (5,000) - (1,000) 1,500 2,000 - (5,000)	7.96% 19.05% 0.53% -52.38% 0.00% -33.33% 0.00% #DIV/0! -33.33% 150.00% 7.14% 0.00% -20.00%	
4285 4286 4287 4288 4290 4293 4295 4298 4303	Special Training** Fire Calls** Fire Prevention FF** Pub Ed. Pay** Supplemental Pay - Vol FF Lump Sum Fire Prevention Officers** Pre-Plan Assistance (3)** Investigation Division** District and Volunteer Chief Monthly Pay* Drive Sim training pay** Miscellaneous Pay** Vol FF Retire Pension - Employ Contrib	4,200 9,450 10,500 1,575 15,000 52,000 3,000 1,000 28,000 1,000 25,000 193,435	5,000 9,500 5,000 1,575 10,000 52,000 2,000 2,500 30,000 1,000 20,000	800 50 (5,500) - (5,000) - (1,000) 1,500 2,000 - (5,000) (193,435)	7.96% 19.05% 0.53% -52.38% 0.00% -33.33% 0.00% #DIV/0! -33.33% 150.00% 7.14% 0.00% -20.00% -100.00%	
4285 4286 4287 4288 4290 4293 4295 4298 4303 4310	Special Training** Fire Calls** Fire Prevention FF** Pub Ed. Pay** Supplemental Pay - Vol FF Lump Sum Fire Prevention Officers** Pre-Plan Assistance (3)** Investigation Division** District and Volunteer Chief Monthly Pay* Drive Sim training pay** Miscellaneous Pay**	4,200 9,450 10,500 1,575 15,000 52,000 3,000 1,000 28,000 1,000 25,000	5,000 9,500 5,000 1,575 10,000 52,000 2,000 2,500 30,000 1,000	800 50 (5,500) - (5,000) - (1,000) 1,500 2,000 - (5,000)	7.96% 19.05% 0.53% -52.38% 0.00% -33.33% 0.00% #DIV/0! -33.33% 150.00% 7.14% 0.00% -20.00%	
4285 4286 4287 4288 4290 4293 4295 4298 4303 4310	Special Training** Fire Calls** Fire Prevention FF** Pub Ed. Pay** Supplemental Pay - Vol FF Lump Sum Fire Prevention Officers** Pre-Plan Assistance (3)** Investigation Division** District and Volunteer Chief Monthly Pay* Drive Sim training pay** Miscellaneous Pay** Vol FF Retire Pension - Employ Contrib Total Volunteer Payroll	4,200 9,450 10,500 1,575 15,000 52,000 3,000 1,000 28,000 1,000 25,000 193,435	5,000 9,500 5,000 1,575 10,000 52,000 2,000 2,500 30,000 1,000 20,000	800 50 (5,500) - (5,000) - (1,000) 1,500 2,000 - (5,000) (193,435)	7.96% 19.05% 0.53% -52.38% 0.00% -33.33% 0.00% #DIV/0! -33.33% 150.00% 7.14% 0.00% -20.00% -100.00%	
4285 4286 4287 4288 4290 4293 4295 4298 4303 4310	Special Training** Fire Calls** Fire Prevention FF** Pub Ed. Pay** Supplemental Pay - Vol FF Lump Sum Fire Prevention Officers** Pre-Plan Assistance (3)** Investigation Division** District and Volunteer Chief Monthly Pay' Drive Sim training pay** Miscellaneous Pay** Vol FF Retire Pension - Employ Contrib Total Volunteer Payroll  Payroll Taxes	4,200 9,450 10,500 1,575 15,000 52,000 3,000 1,000 28,000 1,000 25,000 193,435 376,220	5,000 9,500 5,000 1,575 10,000 52,000 2,500 30,000 1,000 20,000	800 50 (5,500) - (5,000) - (1,000) 1,500 2,000 - (5,000) (193,435) 273,593	7.96% 19.05% 0.53% -52.38% 0.00% -33.33% 0.00% #DIV/0! -33.33% 150.00% 7.14% 0.00% -20.00% -100.00% 72.72%	
4285 4286 4287 4288 4290 4293 4295 4298 4303 4310 4390 4810	Special Training** Fire Calls** Fire Prevention FF** Pub Ed. Pay** Supplemental Pay - Vol FF Lump Sum Fire Prevention Officers** Pre-Plan Assistance (3)** Investigation Division** District and Volunteer Chief Monthly Pay* Drive Sim training pay** Miscellaneous Pay** Vol FF Retire Pension - Employ Contrib Total Volunteer Payroll	4,200 9,450 10,500 1,575 15,000 52,000 3,000 1,000 28,000 1,000 25,000 193,435	5,000 9,500 5,000 1,575 10,000 52,000 2,000 2,500 30,000 1,000 20,000	800 50 (5,500) - (5,000) - (1,000) 1,500 2,000 - (5,000) (193,435)	7.96% 19.05% 0.53% -52.38% 0.00% -33.33% 0.00% #DIV/0! -33.33% 150.00% 7.14% 0.00% -20.00% -100.00%	\$ 2,552

	Benefits					
4400	Employee Med/Fringe*	207,480	207,480	-	0.00%	\$ 29,640
4420	Employee Wellness/Life*	11,120	11,120	-	0.00%	\$ 1,200
4812	P&F Pera Employer*	205,532	230,000	24,468	11.90%	\$ 25,906
4813	CRD Pera Employer Share*	3,826	3,940	115	3.00%	
4890	Vol FF Retire Pension - City Contrib	208,861	-	(208,861)	-100.00%	
	Total Benefits	636,818	452,540	(184,278)	-28.94%	\$ 56,746
	Utilities					
5101	Light & Power Sta 1	9,000	9,000	-1	0.00%	
5102	Light & Power Sta 2	6,500	6,500	-	0.00%	
5103	Light & Power Sta 3	32,000	32,000	-	0.00%	
5104	Light & Power Sta 4	2,900	2,900	-	0.00%	
5110	Sewer & Water	7,700	7,700	-	0.00%	
5121	Heat Sta 1	8,000	8,000	-	0.00%	
5122	Heat Sta 2	5,000	5,000	-	0.00%	
5123	Heat Sta 3	10,000	10,000	-	0.00%	
5124	Heat Sta 4	4,000	4,000	-	0.00%	
5130	Telephone-Stations	12,000	12,000	-	0.00%	
5131	Telephone - Cell Phones	19,000	19,000	-	0.00%	
5132	Telephone - Air Cards	5,000	5,000	-	0.00%	
5133	Cable / Internet Provider	6,500	6,500	-	0.00%	
	Total Utilities	127,600	127,600	-	0.00%	
	Supplies					
5206	General Supplies	42,000	42,000	-1	0.00%	
5610	Office Supplies	18,000	15,000	(3,000)	-16.67%	
00.0	Total Supplies	60,000	57,000	(3,000)	-5.00%	
				(=,===)	010070	
	Communications		1 000		0.000/	
5310	Pager/Radio Repairs	1,300	1,300	-	0.00%	
5320	Pager/Radio Batteries	500	500	- (4.500)	0.00%	
5340	Pager/Radio - New	4,000	2,500	(1,500)	-37.50%	
5350	Radio Access Fee 800mhz	F 000	4.000	- (4 500)	05.000/	
	Total Communications	5,800	4,300	(1,500)	-25.86%	
	<b>Apparatus Maint/Mortal Equipment</b>			,		
5210	Mortal Equipment	50,000	58,000	8,000	16.00%	
5218	Investigation Expense	1,200	1,200	-	0.00%	
5220	Equipment Maintenance			-		
5410	Apparatus Maintenance	57,000	80,000	23,000	40.35%	
5411	Apparatus Preventive Maintenance	6,000	10,000	4,000	66.67%	
5420	Fuel	45,000	52,000	7,000	15.56%	
	Total App Maint/Mortal Equip	159,200	201,200	42,000	26.38%	
	Meetings/Conference/Travel					
5207	Mileage, Parking, Travel	2,000	1,500	(500)	-25.00%	
5208	Meetings, Meals, Lodging	3,500	3,500	-	0.00%	
5510	Dues/Subscriptions	6,000	6,000	-	0.00%	
5520	Conferences	5,000	6,000	1,000	20.00%	
	Total Meet/Conf/Travel	16,500	17,000	500	3.03%	
	Building Maintenance/Supplies					
5601	Building Maintenance Station 1	18,000	24,000	6,000	33.33%	
			4,000	(4,000)	-50.00%	
5602	Building Maintenance Station 2	8,000	1,000			
	Building Maintenance Station 2 Building Maintenance Station 3	43,000	55,000	12,000	27.91%	
5602 5603 5604	Building Maintenance Station 2 Building Maintenance Station 3 Building Maintenance Station 4					
5603	Building Maintenance Station 3	43,000	55,000		27.91%	

	Training					
5710	Training - Misc	3,000	3,000	-	0.00%	
5711	Training - CRR	2,000	2,000	-	0.00%	
5713	Training - Professional Development	10,000	12,000	2,000	20.00%	
5715	Training - Office			-		
5716	Training - Operations	40,000	40,000	-	0.00%	
5718	Training - Certifications	2,500	2,500	-	0.00%	
5723	Training - EMS Expense	14,000	14,000	-	0.00%	
	Total Training	71,500	73,500	2,000	2.80%	
	Insurance					
5910	Insurance - Misc	3,000	3,000	-	0.00%	
5916	Insurance - Property/Commercial Pk	1,500	1,500	-	0.00%	
5917	Insurance - Auto	27,542	30,000	2,458	8.92%	
5918	Insurance - Umbrella Liab.	3,000	3,000	-	0.00%	
5919	Insurance - Worker's Comp	175,000	200,000	25,000	14.29%	
	Total Insurance	210,042	237,500	27,458	13.07%	
						•
	Legal/Accounting					
5930	Legal	3,750	3,750	-	0.00%	
5935	Health Care Services	1,000	1,000	-	0.00%	
5940	Accounting	15,000	19,000	4,000	26.67%	
	Total Legal/Accounting	19,750	23,750	4,000	20.25%	
	Medical					
5219	Medical Supplies	1,500	1,500	-	0.00%	
6010	Medical Exams	12,000	15,000	3,000	25.00%	
6012	Medical - Hepatitis B			-		
	Total Medical	13,500	16,500	3,000	22.22%	
	Uniforms					
6110	Uniforms	18,000	30,000	12,000	66.67%	
	Total Uniforms	18,000	30,000	12,000	66.67%	
	Computer					
6210	Computer Maintenance	100	100	-	0.00%	
6211	Web / Email Server	3,000	3,000	-	0.00%	
6220	Computer Software/Equipment	35,500	35,000	(500)	-1.41%	
6225	Computer Hardware	2,000	2,000	-	0.00%	
6230	PSDS- ACJPA	59,000	74,000	15,000	25.42%	
	Total Computer	99,600	114,100	14,500	14.56%	
	Public Fire Ed					
6310	Public Fire Education	25,000	25,000	-	0.00%	
	Total Public Fire Ed	25,000	25,000	-	0.00%	
		/				

	Other					
5690	Miscellaneous Expense			-		
5945	Property Taxes	1,800	2,000	200	11.11%	
6510	Chaplaincy Program	1,000	1,000		0.00%	
6520	Fire Corps Program	10,000	15,000	5,000	50.00%	
6610	Selection/Promotion/Psych Exams	8,000	15,000	7,000	87.50%	
6620	Volunteer Recruitment	5,000	12,000	7,000	140.00%	
6630	Explorers	3,000	3,000	-	0.00%	
	Safety Camp	1,000	2,000	1,000	100.00%	
	Total Other	29,800	50,000	20,200	67.79%	
	Total Operating Expenses	3,247,863	3,581,738	333,875	10.28%	\$ 206,261

Reimbursable Expenses/Income

MBFTE Reimbursement	(8,680)	(10,000)	(1,320)	15.21%	
ACFTA Rental	(6,000)	(6,000)		0.00%	
MAC Contract	(6,000)	(6,000)	-	0.00%	
Centennial Contract Admin Fee					\$ (145,725)
Centennial Contract FT Emp					\$ (201,741)
Total Reimbursible Expense	(20,680)	(22,000)	-	6.38%	\$ (347,466)

Total Operating	3,227,183	3,559,738			\$ (141,205)
Operating Change w/CFD Revenue			191,350	5.93%	3,418,533
Total Net Operating COST		3,559,738	332,555	10.30%	

GENERAL FUND-CODE ENFORCEMENT	2019	2020	2021	2022	2023	2024
ACCT # DESCRIPTION	ACTUAL	ACTUAL	ACTUAL	ACTUAL	BUDGET	BUDGET
101-42300-1010 FULL TIME EMPLOYEES	69,555.63	87,554.72	125,138.46	188,891.73	199,936	199,936
101-42300-1010 POLE TIME EMPLOYEES			18,096.00	0.00	199,930	199,930
	6,324.00	25,266.00			_	
101-42300-1050 VACATION BUY BACK	0.00	1,443.99	141.64	0.00	3,300	3,300
101-42300-1210 PERA CONTRIBUTION	4,118.45	3,801.11	5,888.93	13,883.12	22,255	22,255
101-42300-1220 FICA & MEDICARE	5,465.34	8,555.72	8,993.64	8,819.11	11,136	11,136
101-42300-1300 HEALTH-DENTAL INS	17,179.13	22,747.38	23,081.87	32,537.91	37,990	41,077
101-42300-1313 LIFE INSURANCE	59.72	76.56	97.90	127.92	130	129
101-42300-1510 WORK COMP INSURANCE	0.00	0.00	0.00	0.00	1,930	2,519
101-42300-2000 OFFICE SUPPLIES	523.24	203.79	213.01	316.76	600	600
101-42300-2100 OPERATING SUPPLIES	550.27	537.88	570.97	1,633.25	2,200	3,500
101-42300-2120 FUEL-LUBRICANTS	1,180.29	883.14	1,397.83	1,651.50	2,500	2,500
101-42300-2200 REPAIRS & MAINTENANCE	370.43	374.98	107.49	3,585.89	2,000	2,000
101-42300-3210 CELL TELEPHONE	706.10	516.04	588.07	1,126.61	2,000	2,000
101-42300-3310 TRAVEL EXPENSE	30.28	41.40	0.00	16.38	300	300
101-42300-4000 CONTRACTUAL SERVICES	122,834.26	11,437.84	0.00	0.00	3,000	3,000
101-42300-4300 CONFERENCE & SCHOOLS	2,236.36	1,038.83	1,550.00	305.00	2,600	2,600
101-42300-4330 DUES & SUBSCRIPTIONS	3,058.46	2,190.00	2,500.00	2,235.00	5,085	5,085
101-42300-5000 CAPITAL OUTLAY	0.00	0.00	0.00	0.00	0	0
TOTAL CODE ENFORCEMENT	234,191.96	166,669.38	188,365.81	255,130.18	296,962	301,937

<u>2024 E</u>	BUDGET BREAKDOWN	OF EXPENDITURES	<u>):</u>			2022		2022		2024
CODE	ENEODCEMENT 4220	n				2022 ACTUAL		2023 BUDGET		2024 BUDGET
CODE	ENFORCEMENT-42300	<u>u</u>				ACTUAL		BUDGET		DUDGET
1010	SALARIES *2023 Sal	laries			\$	188,891.73	\$	199,936	\$	199,936
1010	a) 100% Building Office		nt Of \$	99,616	Ψ	100,001.70	Ψ	100,000	Ψ	100,000
	b) 100% Code Enforce		\$	71,162						
	b) 50% Receptionist	ээр ээсэ.	\$	29,158						
	.,		•							
1040	TEMPORARY SALAF	RY			\$	-	\$	-	\$	-
	Seasonal - NA		\$	-						
1050	VACATION BUY BAC	CK			\$	-	\$	3,300	\$	3,300
1210	PERA EMPLOYER C				\$	13,883.12	\$	22,255	\$	22,255
	a) PNF <b>17.70</b> %	\$ 71,162	\$	12,596						
	b) Coordinated 7.5%	\$ 128,774	\$	9,659						
4000	FIGA 9 MEDICADE F	MDI OVED CONTRIE	NUTION		Φ	0.040.44	Φ	44 400	<b>*</b>	44 400
1220	FICA & MEDICARE E			0.400	\$	8,819.11	\$	11,136	<b>\$</b>	11,136
	<ul><li>a) FICA 6.2%</li><li>b) Medicare 1.45%</li></ul>	\$ 132,074 \$ 203,236	\$ \$	8,189 2,947						
	b) Wedicare 1.45%	Φ 203,230	Ф	2,947						
1300	HEALTH & DENTAL	INSURANCE/H S A			\$	32,537.91	\$	37,990	\$	41,077
1000					Ψ	02,007.01	Ψ	07,000	Ψ	41,011
1313	PRUDENTIAL LIFE IN	NSURANCE			\$	127.92	\$	130	\$	129
1510	WORKER'S COMPEN	NSATION			\$	-	\$	1,930	\$	2,519
	a) Premium		\$	1,519						
	b) Deductible		\$	1,000						
2000	OFFICE SUPPLIES				\$	316.76	\$	600	\$	600
					_		_			
2100	OPERATING SUPPLI	_	<b>,</b>	600	\$	1,633.25	\$	2,200	\$	3,500
	a) Printed Forms - Pe	rmits	\$	600						
	<ul><li>b) Business Cards</li><li>c) Identification Attire</li></ul>	•	\$ ¢	500						
	d) Code Books & Pub		\$ \$	1,000 900						
	e) Annual Charge for		\$ \$	500						
	e) Ailidal Ollaige loi	Color Copies	Ţ	300						
2120	MOTOR FUELS				\$	1,651.50	\$	2,500	\$	2,500
					*	,,,,,,,,,,,,,,,,,,,,,,,,,,,,,,,,,,,,,,,	•	_,	•	_,,
2200	REPAIR & MAINTEN	ANCE			\$	3,585.89	\$	2,000	\$	2,000
	a) Vehicle Repair & M	laint.								
3210	CELL PHONE				\$	1,126.61	\$	2,000	\$	2,000
3310	TRAVEL EXPENSES				\$	16.38	\$	300	\$	300
4000	00NTD 4 07'''' 5	N/4050			•		•	0.000		0.000
4000	CONTRACTUAL SER				\$	-	\$	3,000	\$	3,000
	a) City of Mounds Vie	eW								

CODE ENFORCEMENT-42300 (CON'T)				2022 ACTUAL		2023 BUDGET		2024 UDGET
4300	CONFERENCES & SCHOOLS		\$	305.00	\$	2,600	\$	2,600
	a) Annual Bldg. Offical State Conference	\$ 2,200						
	b) Fire Marshall Training	\$ 100						
	c) M.A.H.C.O.	\$ 100						
	d) M.B.P.T.A.	\$ 200						
4330	DUES & SUBSCRIPTIONS		\$	2,235.00	\$	5,085	\$	5,085
	a) ICC Membership	\$ 160						
	b) 10,000 Lakes Membership	\$ 150						
	c) Fire Marshalls Assn	\$ 200						
	d) M.A.H.C.O.	\$ 100						
	e) BS&A Annual Subscription	\$ 4,325						
	f) M.B.P.T.A.	\$ 150						
	TOTAL CODE ENFORCEMENT		\$ 2	255,130.18	\$	296,962		301,937

	STREET DEPARTMENT	2019	2020	2021	2022	2023	2023
ACCT#	DESCRIPTION	ACTUAL	ACTUAL	ACTUAL	ACTUAL	BUDGET	BUDGET
101-43000-1010	FULL TIME EMPLOYEES	138.617.20	149.553.45	136,925.68	161,820.58	156,116	156,116
101-43000-1013	OVERTIME	4,858.29	3,276.64	2,394.78	5,841.36	8,862	8,862
101-43000-1020	ON-CALL SALARIES	934.04	3,590.19	1,396.46	4,951.19	4,052	4,052
101-43000-1050	VACATION BUY BACK	1,408.61	2,226.72	1,654.21	1,575.93	1,900	1,900
101-43000-1210	PERA CONTRIBUTION	11,050.47	11,941.63	11,499.36	12,865.43	12,678	12,678
101-43000-1220	FICA & MEDICARE	11,149.13	12,098.73	11,547.19	12,655.35	13,077	13,077
101-43000-1300	HEALTH-DENTAL INS	22,909.74	23,615.04	24,816.40	27,557.23	24,039	25,912
101-43000-1313	LIFE INSURANCE	106.35	106.40	106.32	112.43	105	105
101-43000-1510	WORK COMP INSURANCE	14,857.50	7,303.12	8,288.27	7,519.87	13,813	12,853
101-43000-2100	OPERATING SUPPLIES	0.00	0.00	0.00	43.42	0	0
101-43000-2120	FUEL-LUBRICANTS	16,047.47	10,345.51	203.73	19,994.41	18,000	18,000
101-43000-2150	SHOP MATERIALS	3,672.28	2,603.61	13,202.78	3,118.17	3,500	5,000
101-43000-2200	REPAIR & MAINTENANCE	9,174.48	4,323.41	1,277.70	2,619.82	7,500	9,000
101-43000-2210	EQUIPMENT PARTS	12,193.76	7,225.01	12,828.87	12,426.28	8,500	10,000
101-43000-2221	TIRES	0.00	207.92	8,026.19	371.40	1,000	1,500
101-43000-2224	STREET MAINT SUPPLY	0.00	0.00	10,797.97	0.00	3,000	3,000
101-43000-2226	SIGNS & STRIPING	6,092.80	5,190.14	5,861.75	10,521.21	7,500	9,000
101-43000-2280	UNIFORM ALLOWANCE	1,113.40	1,196.00	1,196.00	1,581.25	1,300	1,600
101-43000-3210	CELL TELEPHONE	198.47	183.30	189.67	227.93	370	370
101-43000-4000	CONTRACTUAL SERVICES	738.95	1,529.30	26.40	210.00	1,040	1,040
101-43000-4300	CONFERENCE & SCHOOLS	607.70	213.06	989.02	1,049.87	800	800
101-43000-4330	DUES & SUBSCRIPTIONS	103.13	165.67	67.18	69.38	220	220
101-43000-5000	CAPITAL OUTLAY	0.00	0.00	43.57	0.00	0	0
101-43000-7000	TRANSFER OUT	1,600.00	2,000.00	2,000.00	3,000.00	20,000	50,000
TOTAL STREET I	DEPARTMENT	257,433.77	248,894.85	255,339.50	290,132.51	307,372	345,085

STREE	ETS-43000			2022 ACTUAL	2023 BUDGET	2024 BUDGET
1010	SALARIES *2023 Salaries a) 1 - 100% b) 3 - 25% c) 28% of Director	\$ \$ \$	70,226 52,669 32,400	\$ 161,820.58	156,116	156,116
1013	OVERTIME a) 175 hrs			\$ 5,841.36	8,862	8,862
1020	ON-CALL SALARIES a) 80 hrs			\$ 4,951.19	4,052	4,052
1050	VACATION BUY BACK			\$ 1,575.93	1,900	1,900
1210	PERA EMPLOYER CONTRIBUTION a) Coordinated 7.5% \$ 169,030			\$ 12,865.43	12,678	12,678
1220	FICA & MEDICARE EMPLOYER CONTRIBUTE  a) FICA 6.2% \$ 170,930  b) Medicare 1.45% \$ 170,930	<b>ON</b> \$ \$	10,598 2,478	\$ 12,655.35	13,077	13,077
1300	HEALTH & DENTAL INSURANCE/H.S.A			\$ 27,557.23	24,039	25,912
1313	PRUDENTIAL LIFE INSURANCE			\$ 112.43	105	105
1510	WORKER'S COMPENSATION  a) Premium  b) Deductible	\$ \$	11,853 1,000	\$ 7,519.87	13,813	12,853
2100	OPERATING SUPPLIES			\$ 43.42	0	0
2120	MOTOR FUELS & LUBRICANTS			\$ 19,994.41	18,000	18,000
2150	SHOP MATERIALS			\$ 3,118.17	3,500	5,000
2200	REPAIR, MAINTENANCE & SUPPLIES			\$ 2,619.82	7,500	9,000
2210	EQUIPMENT PARTS			\$ 12,426.28	8,500	10,000
2221	TIRES			\$ 371.40	1,000	1,500
2224	STREET MAINTENANCE MATERIALS  a) Asphalt			\$ -	3,000	3,000
2226	SIGNS & STRIPING  a) Crosswalks  b) Curbs			\$ 10,521.21	7,500	9,000

STREE	ETS-43000 (CON'T)	-			2022 ACTUAL	2023 BUDGET	2024 BUDGET
2280	UNIFORMS  a) Uniforms Allowance per contract  b) T-Shirts	\$ \$	1,400 200	\$	1,581.25	1,300	1,600
3210	CELL PHONE			\$	227.93	370	370
4000	contractual services  a) Safety Consultant b) Random Drug Testing & Annual Fee c) Street Sweeping (\$9,000 - Storm Water Fund)	\$ \$ \$	640 400 -	\$	210.00	1,040	1,040
4300	conferences & schools a) Safety Training b) A.P.W.A. St. Cloud	\$ \$	500 300	\$	1,049.87	800	800
4330	DUES & SUBSCRIPTIONS  a) American Public Works Assn. b) Regional Mutual Aid Dues c) Wells Fargo Credit Card	\$ \$ \$	200 10 10	\$	69.38	220	220
5000	CAPITAL OUTLAY			\$	-	0	0
7000	TRANSFER OUT a) Forestry (Fund 251)	\$	50,000	\$	3,000.00	20,000	50,000
	TOTAL STREETS DEPARTMENT			\$ 2	290,132.51	\$ 307,372	345,085

GENERAL FUND-RECREATION	2019	2020	2021	2022	2023	2024
ACCT # DESCRIPTION	ACTUAL	ACTUAL	ACTUAL	ACTUAL	BUDGET	BUDGET
101-45100-1010 FULL TIME EMPLOYEES	210,793.38	192,141.38	196,048.16	242,722.90	262,402	270,202
101-45100-1040 TEMPORARY EMPLOYEES	23,276.37	5,363.89	20,106.98	15,640.49	26,590	30,645
101-45100-1050 VACATION BUY BACK	2,366.40	2,102.75	1,617.34	1,744.70	3,000	3,000
101-45100-1210 PERA CONTRIBUTION	15,809.60	14,830.01	14,703.43	17,941.29	19,681	20,266
101-45100-1220 FICA & MEDICARE	17,690.89	15,388.56	15,789.65	18,853.54	22,338	23,245
101-45100-1300 HEALTH-DENTAL INS	36,095.54	31,817.38	34,981.84	36,791.62	41,041	38,068
101-45100-1313 LIFE INSURANCE	172.62	163.02	150.34	150.25	155	155
101-45100-1510 WORKERS COMP INSURANCE	0.00	0.00	14.66	0.00	5,075	17,903
101-45100-2000 OFFICE SUPPLIES	2,504.45	1,358.97	2,157.00	6,182.14	2,161	2,261
101-45100-2220 POSTAGE	10,825.76	4,734.69	11,955.56	7,893.23	13,581	13,710
101-45100-2290 RECREATION EQUIP-SUPPLIES	3,441.55	492.19	2,403.47	1,168.13	2,900	3,000
101-45100-3310 TRAVEL EXPENSE	323.52	0.00	653.71	707.01	1,000	1,000
101-45100-3410 EMPLOYMENT ADVERTISING	0.00	0.00	0.00	407.40	50	50
101-45100-3500 PRINTING & PUBLISHING	12,663.96	5,441.17	14,646.46	14,910.82	22,700	22,700
101-45100-4300 CONFERENCE & SCHOOLS	825.00	350.00	960.00	828.26	1,400	1,550
101-45100-4330 DUES & SUBSCRIPTIONS	890.00	627.65	404.93	279.93	630	680
101-45200-5000 CAPITAL OUTLAY	0.00	139.96	0.00	0.00	0	0
TOTAL RECREATION DEPARTMENT	337,679.04	274,951.62	316,593.53	366,221.71	424,704	448,435

<u> 2024 D</u>	OUDGET BREAKDOWN OF EXPEND	IIIUKES:			0000		0000		0004
					2022	_	2023		2024
RECRI	<u>EATION-45100</u>				ACTUAL		BUDGET		UDGET
1010	SALARIES *2023 Salaries			\$	242,722.90	\$	262,402	\$	270,202
1040	TEMPORARY SALARIES	(Salary Range \$1	9-\$25/hr)	\$	15,640.49	\$	26,590	\$	30,645
		\$23 x 320 hrs x 3	•	Ψ	10,010.10	Ψ	20,000	Ψ.	00,010
	,	\$16 x 250 hrs = \$4							
	,	\$14 x 110 hrs = \$1							
	,	\$27.50 x 110 hrs =							
	a) Sendan Sinpines	Ψ27.00 X 110 1110	ψ0,020						
1050	VACATION BUY BACK			\$	1,744.70	\$	3,000	\$	3,000
1210	PERA EMPLOYER CONTRIBUTIO	NNI		\$	17,941.29	\$	19,681	\$	20,266
1210	a) Coordinated 7.5% \$ 270,202	\$	20,265	Φ	17,941.29	Φ	19,001	Þ	20,200
	a) Coordinated 7.5% \$ 270,202	φ	20,203						
1220	FICA & MEDICARE EMPLOYER C	ONTRIBUTION		\$	18,853.54	\$	22,338	\$	23,245
	a) FICA 6.2% \$ 303,847	\$	18,839		,	-	,		,
	b) Medicare 1.45% \$ 303,847	\$	4,406						
	,								
1300	HEALTH & DENTAL INSURANCE	/H.S.A		\$	36,791.62	\$	41,041	\$	38,068
1313	PRUDENTIAL LIFE INSURANCE			\$	150.25	\$	155	\$	155
1510	WORKER'S COMPENSATION			\$		\$	5,075	\$	17,903
1510	a) Premium	\$	16,903	Φ	-	Φ	5,075	Þ	17,903
	b) Deductible	\$ \$	1,000						
	b) Deductible	φ	1,000						
2000	OFFICE SUPPLIES			\$	6,182.14	\$	2,161	\$	2,261
	a) Office Supplies	\$	789						
	b) Woven Envelopes/Stationary Sh		372						
	c) Ink Cartridges, Toner	\$	1,100						
	,								
2220	POSTAGE			\$	7,893.23	\$	13,581	\$	13,710
	a) Recreation Brochure Mailing (2,3	300x3) \$	10,960						
	b) Miscellaneous Mailings	\$	2,750						
2290	EQUIPMENT SUPPLIES			\$	1,168.13	\$	2,900	\$	3,000
	a) Playground Supplies (Bats,Balls,	,Games) \$	564						
	b) Youth Program Supplies	\$	1,036						
	c) Seniors Program	\$	1,400						
3310	TRAVEL EXPENSE			\$	707.01	\$	1,000	\$	1,000
· •				Ÿ	. 37.101	*	.,000		.,
3410	EMPLOYMENT ADVERTISING			\$	407.40	\$	50	\$	50

RECR	EATION-45100 (CON'T)	_			2022 CTUAL	В	2023 SUDGET	В	2024 SUDGET
3500	PRINTING & PUBLISHING			\$	14,910.82	\$	22,700	\$	22,700
	a) Winter Program Brochure	\$	6,425						
	b) Fall Program Brochure	\$	4,422						
	c) 8 page mid fall early winter	\$	2,878						
	d) Spring/Summer Brochure (8 page)	\$	2,878						
	e) Paper, ink & stencils for all flyers	\$	1,857						
	f) New Journeys quarterly newsletter	\$	4,240						
4300	CONFERENCES & SCHOOLS			\$	828.26	\$	1,400	\$	1,550
	a) M.R.P.A. Annual Conference	\$	1,400						
	b) M.R.P.A., LMC Workshops	\$	150						
4330	DUES & SUBSCRIPTIONS			\$	279.93	\$	630	\$	680
	a) M.R.P.A.	\$	350						
	b) Sam's Club	\$	120						
	c) Wells Fargo Credit Card	\$	20						
	d) M.A.S.S.	\$	15						
	e) National P.P.A.	\$	175						
5000	CAPITAL OUTLAY			\$	-	\$	-	\$	•
	TOTAL RECREATION DEPARTMENT			\$ 3	66,221.71	\$	424,704		448,435

#### Memorandum

To: Mayor and City Council

From: Kay Okey, Parks & Recreation Director

**Date:** 7/25/23

Subject: Proposal to Expand Work Hours for Part-Time Recreation Support Specialist

**Background:** The Park and Recreation Department currently employs Mara Olden as a part-time Support Specialist, working 20 hours per week from 12:30 pm to 4:30 pm. She joined the department on July 14, 2021, and has proven to be an exceptional employee. Her primary responsibilities encompass handling registrations through various channels, such as phone, mail, and in-person, as well as managing deposits, registration payment collection, conducting follow-up calls, and assisting with promotional materials. Additionally, Mara has taken on extra responsibilities, including creating and posting to all social media accounts, creating and producing the recreation program catalog, inputting program data into the registration software, creating marketing flyers for extended tours, and managing notifications and forms related to extended tour registration payments.

Under the guidance of program coordinators Anne Scanlon and Wesley Goldberg, the department has been actively enhancing its services. This progress is evident in the establishment of cooperative programs with neighboring cities, expansion of offerings with offsite sport providers, and the introduction of new programs like CarFit, Fall Family Fun Day, pickleball leagues, and skill classes. However, Anne Scanlon, who also serves as the travel coordinator, will be increasing her out-of-office time due to extended tours. This change leaves the department understaffed on those travel days. Wesley Goldberg, has increased his after-business hour attendance pertaining to evening program supervision mainly due to the unfilled role of softball coordinator position. By increasing the Support Specialist's hours, office coverage can be provided during these travel days and other out-of-office programming events.

As Mara's responsibilities have grown, it is crucial to maintain effective management of the department's diverse databases. These databases encompass mailing lists for programs such as extended tours, Valentine Lunch, and senior programs, as well as the registration software. By extending the Support Specialist's hours, our department can ensure the ongoing maintenance of the current systems, enhance efficiency in data entry, and make the most of the Support Specialist's social media and marketing expertise. Increasing this position hours will assist the coordinators in handling morning registration calls, enabling them to focus on other essential tasks. Furthermore, this expansion will contribute to enhancing the team's proficiency in the current software registration system. The staff have the basic understanding of the software and given the opportunity the department may expand on their reporting capabilities, analyze trends and improve target marketing. Given the anticipated

increase in rentals with the addition of the new Able Park buildings, coordination and correspondence duties are expected to rise, highlighting the need for adequate support within the department.

**Financial impact:** Staff is requesting an increase of 8 hours for the Support Specialist position bringing the total hours to 28 per week, thus keeping employee at the part-time level.

**Recommendation**: Due to the increase in duties of all department staff members, the Parks and Recreation Department recommends increasing Mara Olden hours from 20 hours per week to 28 hours per week for the upcoming budget cycle.

Respectfully submitted by:

Kay Okey Parks and Recreation Director

GENERAL FUND	-PARKS DEPARTMENT	2019	2020	2021	2022	2023	2024
ACCT#	DESCRIPTION	ACTUAL	ACTUAL	ACTUAL	ACTUAL	BUDGET	BUDGET
101-45200-1010	FULL TIME EMPLOYEES	149,935.95	160,934.58	160,461.45	165,055.78	164,796	164,796
101-45200-1013	OVERTIME	7,658.23	2,878.48	1,013.04	3,838.09	8,862	8,862
101-45200-1020	ON-CALL SALARIES	497.16	1,223.89	421.54	533.18	4,052	4,052
101-45200-1040	TEMPORARY EMPLOYEES	32,545.63	6,914.25	30,416.25	27,704.05	35,000	35,000
101-45200-1050	VACATION BUY BACK	2,686.51	2,982.53	3,072.01	3,056.33	3,000	3,000
101-45200-1210	PERA CONTRIBUTION	11,739.64	12,344.95	12,022.46	12,596.85	13,329	13,329
101-45200-1220	FICA & MEDICARE	14,496.68	13,162.83	14,585.87	14,814.39	16,503	16,503
101-45200-1300	HEALTH-DENTAL INS	24,221.84	23,958.36	24,595.82	25,442.94	24,497	26,520
101-45200-1313	LIFE INSURANCE	107.03	107.00	107.04	104.84	105	105
101-45200-1510	WORK COMP INSURANCE	7,895.00	5,052.50	7,858.80	7,519.87	14,253	11,246
101-45200-2100	OPERATING SUPPLIES	1,237.14	2,085.92	246.91	659.47	1,000	1,000
101-45200-2120	FUEL-LUBRICANTS	15,168.57	9,646.63	12,328.18	18,893.33	16,500	16,500
101-45200-2200	REPAIR & MAINTENANCE	5,041.42	9,343.17	16,979.82	30,619.83	25,300	25,300
101-45200-2210	EQUIPMENT PARTS	2,808.24	2,716.21	6,172.97	3,174.50	5,500	6,000
101-45200-2221	TIRES	229.68	283.61	719.02	705.48	800	1,000
101-45200-2225	LANDSCAPING MATERIAL	7,427.84	5,968.56	8,827.01	7,536.59	15,852	15,852
101-45200-2280	UNIFORM ALLOWANCE	1,113.40	1,196.00	1,196.00	1,268.75	1,200	1,600
101-45200-2290	RECR EQUIP SUPPLIES	844.08	1,967.59	503.84	3,773.60	4,300	6,600
101-45200-3210	CELL PHONE	510.09	516.04	518.77	544.53	500	500
101-45200-3810	ELECTRIC UTILITIES	4,455.08	4,176.13	4,375.75	5,360.39	5,000	5,500
101-45200-3830	GAS UTILITIES	3,208.13	2,885.53	3,102.97	6,694.17	4,200	5,000
101-45200-3841	RUBBISH REMOVAL	263.87	263.90	263.90	263.90	500	1,000
101-45200-4190	SATELLITE RENTAL	1,511.28	889.44	1,850.00	1,905.29	1,944	1,998
101-45200-4300	CONFERENCE & SCHOOLS	450.00	1,170.00	1,875.00	0.00	2,500	2,500
101-45200-4330	DUES & SUBSCRIPTIONS	63.12	0.00	67.19	69.37	67	67
101-45200-4500	CONTRACTUAL SERVICES	724.45	810.55	721.40	740.00	880	1,780
101-45200-4901	LAKESIDE PARK	11,500.00	11,500.00	6,224.00	11,500.00	12,500	12,500
101-45200-5000	CAPITAL OUTLAY	0.00	0.00	0.00	0.00	0	0
TOTAL PARKS D	EPARTMENT	308,340.06	284,978.65	320,527.01	354,375.52	382,940	388,110

<u> 2024 B</u>		2022		2022		0004				
DADK	2.45000					2022	_	2023	_	2024
PARK	<u>S-45200</u>					ACTUAL		BUDGET	В	UDGET
1010	SALARIES *2024 Sa	larios			Φ	165,055.78	Ф	164,796	¢	164,796
1010	a) 1 - 100% (Lead Wo		\$	78,906	φ	100,000.70	φ	104,790	Ψ	104,790
	b) 3 - 25%	ikei j	\$ \$	52,669						
	c) 28% of Director		\$	32,400						
	c) 20% of Director		Ψ	32,400						
1013	OVERTIME				\$	3,838.09	\$	8,862	\$	8,862
	a) 175 hrs				Ψ	0,000.00	Ψ	0,002		0,002
	a,									
1020	ON-CALL SALARIES	}			\$	533.18	\$	4,052	\$	4,052
	a) 80 hrs									,
	,									
1040	TEMPORARY SALAF	RIES			\$	27,704.05	\$	35,000	\$	35,000
1050	VACATION BUY BAC	CK			\$	3,056.33	\$	3,000	\$	3,000
1210	PERA EMPLOYER C	ONTRIBUTION			\$	12,596.85	\$	13,329	\$	13,329
	a) Coordinated 7.5%	\$ 177,710								
1220	FICA & MEDICARE E				\$	14,814.39	\$	16,503	\$	16,503
	a) FICA 6.2%	\$ 215,710	\$	13,375						
	b) Medicare 1.45%	\$ 215,710	\$	3,128						
4200	LICALTIL O DENTAL				Φ.	05 440 04	Φ	24.407	÷	00 500
1300	HEALTH & DENTAL	INSURANCE/H.S.A			\$	25,442.94	Ф	24,497	Þ	26,520
1313	PRUDENTIAL LIFE II	NGLIDANCE			\$	104.84	Ф	105	\$	105
1313	I RODENTIAL LII L II	TOUTANOL			Ψ	104.04	Ψ	103	Ψ	103
1510	WORKER'S COMPEN	NSATION			\$	7,519.87	\$	14,253	\$	11,246
	a) Premium		\$	10,246	•	.,0.0101	Ψ.	,	Y	11,210
	b) Deductible		\$	1,000						
	,		·	,						
2100	OPERATING SUPPL	IES			\$	659.47	\$	1,000	\$	1,000
	a) Park Building Supp	lies								
	1) Rags									
	<ol><li>Cleaning Supplie</li></ol>	es								
	3) Paper Products									
	4) Shovels/Rakes									
2120	MOTOR FUELS & LU	IBRICANTS			\$	18,893.33	\$	16,500	\$	16,500

2024 BUDGET BREAKDOWN OF EXPENDITURES:			 2022 ACTUAL		2023 BUDGET		2024 BUDGET	
PARK:	S-45200 (CON'T)							
2200	REPAIRS & MAINTENANCE		\$ 30,619.83	\$	25,300	\$	25,300	
	a) Paint	\$ 800						
	b) Hardware	\$ 1,300						
	c) Lumber	\$ 1,300						
	d) Electrical	\$ 700						
	e) Irrigation System	\$ -						
	f) Triangle Park Fountain	\$ 1,000						
	g) Auto Repairs	\$ 1,000						
	h) Terrace Park Court Rehab	\$ 18,500						
	i) Miscellaneous	\$ 700						
2210	EQUIPMENT PARTS		\$ 3,174.50	\$	5,500	\$	6,000	
2221	TIRES		\$ 705.48	\$	800	\$	1,000	
2225	LANDSCAPE MATERIALS		\$ 7,536.59	\$	15,852	\$	15,852	
	a) Fertilizer & Seed	\$ 3,000						
	b) Agriculture Lime	\$ 1,970						
	c) Line White Field Marking Paint	\$ 500						
	d) Safe Line for Lining Fields	\$ 400						
	e) Fibre for Playgrounds	\$ 3,982						
	f) Broadleaf Control	\$ 6,000						
2280	UNIFORMS							
	a) Uniform Allowance per contract	\$ 1,200	\$ 1,268.75	\$	1,200	\$	1,600	
	b) T-Shirts	\$ 400						
2290	RECREATION EQUIPMENT SUPPLIES							
	a) Replacement parts for Bleachers/		\$ 3,773.60	\$	4,300	\$	6,600	
	Benches/Tables	\$ 500						
	b) Volleyball, Hockey & Tennis Nets	\$ 500						
	c) Backstop Fencing	\$ 2,200						
	d) Playground Parts	\$ 3,400						
3210	LEAD WORKER'S CELL PHONE		\$ 544.53	\$	500	\$	500	
3810	ELECTRIC SERVICE  a) Warming House (Able Park) Skating Lights  b) Tennis & Ballfield Lights at Terrace Park		\$ 5,360.39	\$	5,000	\$	5,500	
	b) Tennis & Ballfield Lights at Terrace Park							
	c) Triangle Park Water Fountain							

d) 8463 Terrace Road

#### Page E-15.3

PARKS-45200 (CON'T)			2022 ACTUAL	2023 BUDGET		2024 BUDGET			
3830	GAS SERVICE				ACTUAL	Ь	ODGET	ь	DUGET
3030	a) Able Park Building			\$	6,694.17	\$	4,200	\$	5,000
	b) Terrace Park Building			*	2,00	•	-,	•	,,,,,,
	c) Sanburnol Building (heat left on low to pre	event dam	iage)						
	d) 8463 Terrace Road		<b>-</b> ,						
20.44	DUDDICU DEMOVAL			Ф	262.00	Ф	500	œ.	4 000
3841	RUBBISH REMOVAL	ċ	900	\$	263.90	\$	500	\$	1,000
	<ul><li>a) Removal</li><li>b) Solid Waste Mgmt Charge-Anoka Co</li></ul>	\$ \$	100						
	b) Solid Waste Mgmi Charge-Arloka Co	Ą	100						
4190	SATELLITE RENTAL			\$	1,905.29	\$	1,944	\$	1,998
	a) 3 units @ \$74 x 4/mo.	\$	888						
	b) 2 units @ \$74 x 6/mo.	\$ \$	888						
	c) 3 units @ \$74	\$	222						
4300	CONFERENCES & SCHOOLS			\$	_	\$	2,500	\$	2,500
4000	a) Public Works Annual Conference	\$	325	Ψ		Ψ	2,000	Ψ	2,000
	b) Ballfield Maintenance	\$	100						
	c) Playground School		1,975						
	d) Minnesota Green Conference	\$ \$	100						
4000				•	00.07	•	0.7	•	0=
4330	DUES & SUBSCRIPTIONS			\$	69.37	\$	67	<b>\$</b>	67
4500	CONTRACTUAL SERVICES			\$	740.00	\$	880	\$	1,780
	a) Safety Consultant	\$	640						
	b) Random Drug Testing	\$	240						
	c) Able Park Building Alarm Inspection	\$	900						
4901	LAKESIDE PARK EXPENSE			\$	11,500.00	\$	12,500	\$	12,500
5000	CAPITAL OUTLAY							\$	-

**TOTAL PARKS DEPARTMENT** 

A 054 075 50	_	000 040	000 440
\$ 354,375.52	\$	382,940	388,110

101.45200.4901 LAKESIDE PAR	<u> </u>			2022 ACTUAL	В	2023 UDGET	2024 JDGET
Salaries:					\$	5,120	\$ 5,120
a) Maintenance Person:							
4 hrs/day x 80 days x \$	16.00/hr	\$	5,120				
FICA/Medicare	(.0765 x \$5,120)				\$	392	\$ 392
Worker's Compensation					\$	253	\$ 253
Operating Supplies:					\$	2,500	\$ 2,500
a) Soap, toilet paper, garbage bag	S	\$	240				
b) Ag lime for ballfield		\$	200				
c) Aeration notice		\$	60				
d) Volleyball net		\$	90				
e) Broadleaf/Veg Control		\$	500				
f) Fertilizer (50 bags) & seed		\$	560				
g) Playground surface		\$	850				
Electricity (Vandal lights, irrigation	on system & buildings)				\$	1,300	\$ 1,300
Water/Sewer Service					\$	2,400	\$ 2,400
Refuse Collection					\$	75	\$ 75
Portable Restrooms					\$	550	\$ 550
Maintenance Equipment Rental/L	Jsage				\$	5,276	\$ 5,276
Insurance					\$	6,055	\$ 6,055
Equipment Repairs					\$	1,154	\$ 1,154
a) Sprinkler system-expansion		\$	600				
b) Drinking fountain		\$	250				
c) Fencing		\$	100				
d) Playground equipment		\$	300				
e) Signs repairs		\$	100				
f) Electricial		\$	300				
g) Building and sidewalks		\$	1,270				
TOTAL LAKESIDE PARK BUDGE	<u>T</u>			\$ 11,500.00	\$	25,075	\$ 25,075
	Less Park Rental Inco	ome &	Investm	ent Income	\$	-	\$ -
					\$	25,075	\$ 25,075
Spring Lake Park Share					\$ :	12,537.50	\$ 12,538

GENERAL FUND-MISCELLANEOUS	2019	2020	2021	2022	2023	2024
ACCT # DESCRIPTION	ACTUAL	ACTUAL	ACTUAL	ACTUAL	BUDGET	BUDGET
404 40000 4000 UEN TU NOUBANGE	4.004.54	4.404	000.00	405.00	000	4 500
101-49000-1300 HEALTH INSURANCE	1,604.54	1,124	680.88	435.68	800	1,500
101-49000-1313 COBRA-H.S.A. ADMIN	FEES 0.00	220	30.08	0.00	8,400	0
101-49000-3600 INSURANCE	49,195.00	48,335	55,416.37	51,740.78	60,000	60,000
101-49000-4000 CONTRACTUAL SERV	ICES 1,650.00	2,464	19,989.66	0.00	10,000	10,000
101-49000-4389 CONTINGENCY	0.00	0	0.00	203.28	25,000	190,883
101-49000-4390 MISCELLANEOUS	898.16	989	835.56	1,842.07	10,000	10,000
101-49000-4420 SURCHARGES-PLBG	122.99	151	0.00	253.80	200	200
101-49000-4430 SURCHARGES-HTG	466.47	658	0.00	577.44	400	400
101-49000-4440 SURCHARGES-BLDG	6,133.73	7,164	0.00	6,229.94	5,000	5,000
101-49000-7000 PERM TRANSFERS OU	JT <u>425,000.00</u>	585,000	402,000.00	155,000.00	127,500	127,500
TOTAL MISCELLANEOUS	485,070.89	646,105	478,952.55	216,282.99	247,300	405,483
TOTAL GENERAL FUND BUDGET	4,569,720.68	4,358,969.59	4,624,930.44	4,596,749.89	5,039,507	5,410,212

						2022		2023		2024
MISCELLANEOUS-49000			ACTUAL		BUDGET		BUDGET			
1300	HEALTH INSURANCE	Ē			\$	435.68	\$	800	\$	1,500
1313	COBRA & H.S.A. ACC a) \$688/month	COUNT MANAGEMEN	NT COST	Γ	\$	-	\$	8,400	\$	•
3600	<ul><li>INSURANCE</li><li>a) General Liability</li><li>b) Accident</li><li>c) Boards &amp; Commiss</li><li>d) Auto</li></ul>	ions			\$	51,740.78	\$	60,000	\$	60,000
4000	CONTRACTUAL SER	VICE			\$	-	\$	10,000	\$	10,000
4389	CONTINGENCY				\$	203.28	\$	25,000	\$	190,883
4390	MISCELLANEOUS				\$	1,842.07	\$	10,000	\$	10,000
4420	PLUMBING SURCHA	RGE			\$	253.80	\$	200	\$	200
4430	HEATING & AIR CON	DITIONING SURCHA	RGES		\$	577.44	\$	400	\$	400
4440	BUILDING SURCHAR	GES			\$	6,229.94	\$	5,000	\$	5,000
7000	a) Election Fund trans b) Severence Liability  c) Transfer (FD Debt - d) Transfer (Building N	(2019-\$15,000) (2020-\$20,000) (2021-\$20,000) (2022-\$25,000) • Station #3)	\$ \$ \$	15,000 25,000 47,500 40,000	\$	155,000.00	\$	127,500	\$	127,500

TOTAL MI	SCELL	ANEOUS	
----------	-------	--------	--

\$	216,282.99	\$	247,300	405,483
----	------------	----	---------	---------

## **TOTAL 2024 EXPENDITURES**

\$	4,596,749.89	\$	5,039,507	5,410,212
----	--------------	----	-----------	-----------





## Memorandum

To: Mayor Nelson and Members of the City Council

From: Daniel R. Buchholtz, MMC, Administrator, Clerk/Treasurer

Date: August 10, 2023

Subject: Night to Unite

I wanted to set aside time to provide an opportunity for you to share input you received from the public during your visits to the Night to Unite block parties on August 1.

The Night to Unite block parties usually provide an excellent platform for connecting with residents and engaging in meaningful conversations about local issues, concerns and suggestions.

Please come prepared to share your insights and observations from Night to Unite.

If you have any questions, please do not hesitate to contact me at 763-784-6491.



## Memorandum

To: Mayor Nelson and Members of the City Council

From: Daniel R. Buchholtz, MMC, Administrator, Clerk/Treasurer

Date: August 10, 2023

Subject: City Hall Update

Staff wanted to provide you with a brief update on the City Hall Renovation/Expansion project.

Significant progress has been made on preparing the City Hall renovation/expansion plans.

- Staff met with Architect Bruce Paulson three times to discuss various elements of the renovation/ expansion project, including electrical, mechanical, lighting, technology, and security. These were productive meetings that helped inform the final design plan.
- Staff has entered into a contract with Z systems to design the cable equipment, as well as
  the technology for the multipurpose room, conference rooms and Emergency Operations
  Center. Z systems was recommended by NMTV for this work and has designed and
  installed systems for a majority of NMTV cities.
- Staff has received the cost estimate for the project. A summary of which is in the table below.

Cost Estimate								
	<u>Estimate</u>	Contingency		<u> </u>	scalation	<u>Total</u>		
Soft Costs	\$ 426,700	\$	10,000	\$	-	\$	436,700	
Construction	\$ 5,301,600	\$	1,060,320	\$	349,906	\$	6,711,826	
Alternate 1	\$ 314,500	\$	-	\$	17,298	\$	331,798	
FF&E Allowance	\$ 600,000	\$	120,000	\$	39,600	\$	759,600	
Cable/Conf. Room Equip.	\$ 125,000	\$	25,000	\$	8,250	\$	158,250	
Generator	\$ 60,000	\$	12,000	\$	3,960	\$	75,960	
Technology	\$ 300,000	\$	60,000	\$	19,800	\$	379,800	
TOTAL	\$ 7,127,800	\$	1,287,320	\$	\$ 438,813		8,853,933	
Funding Breakdown								
	<u>Cash</u>		<u>Bond</u>		<u>Total</u>			
Soft Costs	\$ 436,700	\$	-	\$	436,700			
Construction	\$ _	\$	6,711,826	\$	6,711,826			
Alternate 1	\$ -	\$	331,798	\$	331,798			
FF&E Allowance	\$ -	\$	759,600	\$	759,600			
Cable/Conf. Room Equip.	\$ 126,600	\$	-	\$	126,600			
Generator	\$ 75,960	\$	-	\$	75,960			
Technology	\$ 379,800	\$	-	\$	379,800			
TOTAL	\$ 1,019,060	\$	7,803,224	\$	8,822,284			

The cost estimate includes the additional cost associated with constructing the improvements in phases to allow staff to work in place. The cost estimate, prepared by CPMI, includes Construction and FF&E allowances. Soft costs, cable equipment, generator, and associated building technology have been added to the proposed cost estimate by City Staff.

Staff has scheduled a City Council work session for Monday, September 11, 2023 at 5:30pm at City Hall. Architect Bruce Paulson will provide a presentation on the latest design plans and bid specifications. He will also answer any questions the City Council may have.

In the meantime, if you have any questions, please do not hesitate to contact me at 763-784-6491.

PREPARED FOR:

STANTEC MINNESOTA

PREPARED BY:

CPMI

EAGAN, MN • WEST DES MOINES, IA

## **TABLE OF CONTENTS PAGE Basic Assumptions** 1 - 4 5 Recap Summary Construction Cost Summary **Building** 6 **Construction Cost Summary** Sitework 7 MasterFormat Cost Summary 8 **Unit Costs** 9 - 29

#### **BASIC ASSUMPTIONS**

This Design Development Document Submittal Cost Management Report is based on information and drawings provided by Stantec Architecture and received by CPMI on June 28, 2023. Additional information was obtained from discussions with the design team. The level of detail and accuracy of pricing in this estimate is consistent with the degree of completeness within the documents used for estimating purposes.

The documents used to prepare this estimate include:

- · Design Development documents set, undated, consisting of:
  - General Information drawings, (2) sheets.
  - Architectural drawings, (24) sheets.
  - Fire Suppression drawings, (5) sheets.
  - Plumbing drawings, (7) sheets.
  - HVAC drawings, (5) sheets.
  - Design Development Partial Specifications Manual, dated 10/2023.

Other assumptions applied to this estimate include:

#### • Building Area Calculations:

TOTAL NEW/RENOVATION CONSTRUCTION		20,670 SF
Mezzanine Level		1,010
Renovation	17,030 SF	
Addition	2,630 SF	
Main Level		19,660
CONSTRUCTION AREA		TOTAL

#### **BASIC ASSUMPTIONS**

#### GSF by Area Type

Conference/Assembly/Chambers	3,780 SF
Lobby/Reception/Waiting	610 SF
Storage/Utility	2,500 SF
Break/Squad Rooms	900 SF
Office/Open Office/Copy	4,040 SF
Interview/Holding	260 SF
Garage/Sallyport	4,630 SF
Toilet/Locker Rooms	1,330 SF
Mechanical/Electrical	420 SF
Corridors/Circulation/Vestibules	2,200 SF
	20,670 SF

### Project Description

This project will add a 2,600 square foot addition and a near total renovation of the existing City Hall building in Spring Lake Park, Minnesota. The addition will add new entryways and administrative space to the east side of the building. The 17,000 square foot renovation will gut the existing structure. The existing mechanical and electrical systems will be removed and replaced entirely.

#### • Project Conditions

This estimate is based on the building being occupied during construction and the work being completed in up to four phases.

#### Project Delivery Method

A typical design-bid-build project delivery method is expected for this project.

#### Bid Conditions

This estimate is based on a competitive bid environment (minimum of 3 bidders) for all items of subcontracted work. It is also based on a minimum of three bids being received from general contractors. It is assumed prospective bidders will not be pre-qualified to bid on this project.

#### **BASIC ASSUMPTIONS**

#### Items Excluded From This Estimate

Items which are not in the detail of this report include, but are not limited to:

- Professional design and consulting fees.
- Hazardous materials remediation.
- Owner's administrative and supervision costs.
- Building permits.
- Construction contingency.
- Building commissioning other than contractor participation.
- Testing and inspections.
- Utility company rebates.
- Moving costs.
- Provisions for Disadvantaged Business Enterprise (DBE) et al., guidelines and goals.
- SAC & WAC charges and/or fees.
- Provisions for liquidated or actual damages.

#### Construction Schedule

	START	MIDPOINT	FINISH	DURATION
Construction	Mar-24	Sep-24	Feb-25	12 Months

#### Escalation

Unit costs included herein are reflective of current costs with no escalation included. A labor and material escalation factor based on the above mentioned schedule is included on the cost summary page.

#### Design Contingency

An allowance for undeveloped design and specification details is included in this estimate and added to each summary. As the design is further developed, this contingency will decrease in value and the costs associated with the design details will be incorporated into the itemized portion of the estimate. This contingency also includes cost engineering accuracies related to document interpretation.

#### **BASIC ASSUMPTIONS**

#### Items Affecting The Cost Estimate

Items which may have an impact on the estimated construction cost include, but are not limited to:

- Modifications to the scope of work included in this estimate.
- Unforeseen sub-surface soil conditions.
- Restrictive technical specifications.
- Construction period other than defined in this report.
- Any specified item of equipment, material or product that cannot be obtained from at least three different sources.

#### Estimate Assumptions/Clarifications

- EXCLUSIONS:
  - a. Soil correction at existing fuel island.

#### - ASSUMPTIONS:

- a. Existing utility services are adequate for new building loads.
- b. Fire Suppression, Plumbing, HVAC and Electrical systems assumed to be completely removed and new systems installed.

#### Estimate Objective

This estimate is intended to be used as a tool for decision making and managing construction costs during the design phase of the project. It is prepared using industry contacts, experience, and the best judgment of a professional consultant. This estimate is intended to reflect an amount close to what would be the low bid of the project with respect to the present level of design and documentation along with consideration given to the current market conditions. CPMI has no control over market conditions, wage rates, or any contractor's method of determining prices or quantities. Therefore, CPMI cannot and does not guarantee this estimate will not vary from the actual bid.



\$7,311,800

#### **RECAP SUMMARY**

DESCRIPTION	TOTAL \$ AMOUNT
ADDITION/RENOVATION CONSTRUCTION COST	\$6,711,800
FF&E ALLOWANCE	\$600,000

Alternate 1: ADD \$314,500

Add Cold Storage Room 184.

TOTAL CONSTRUCTION COST w/FF&E



# CONSTRUCTION COST SUMMARY TOTAL CONSTRUCTION AREA - 20,670 GSF

TOTAL BUILDING COST	\$324.71	\$6,711,800	
Labor & Material Escalation – 5.5% (Construction Midpoint – 9/2024)	16.93	349,900	
TOTAL JULY 2023	307.78	6,361,900	
Design Contingency – 20.0%	51.30	1,060,300	
Subtotal	256.49	5,301,600	
General Conditions, Overhead & Profit	56.46	1,167,000	
Subtotal Direct Costs	200.03	4,134,600	100.00%
Electrical Construction	30.33	626,970	15.16%
Mechanical Construction	52.85	1,092,420	26.42%
General Construction	93.65	2,415,210	58.42%
BUILDING			
DESCRIPTION	\$/GSF	TOTAL \$ AMOUNT	% OF TOTAL



# CONSTRUCTION COST SUMMARY TOTAL CONSTRUCTION AREA - 20,670 GSF

DESCRIPTION	\$/GSF	TOTAL \$ AMOUNT	% OF TOTAL
SITEWORK			
Existing Conditions (Selective Demolition)	18.31	378,460	10.35%
Earthwork	2.70	55,710	1.52%
Exterior Improvements	2.19	45,330	1.24%
Utilities	0.00	0	0.00%
Subtotal Direct Costs	23.20	479,500	13.11%
General Conditions, Overhead & Profit	4.29	88,700	
Subtotal	27.49	568,200	
Design Contingency – 20.0%	5.50	113,700	
TOTAL JULY 2023	32.99	681,900	
Labor & Material Escalation – 5.50% (Construction Midpoint – 9/2024)	1.81	37,500	
TOTAL SITEWORK COST	\$34.80	\$719,400	
TOTAL CONSTRUCTION COST - BLDG & SITEWORK	\$324.71	\$6,711,800	



### MASTER FORMAT COST SUMMARY TOTAL CONSTRUCTION AREA - 20,670 GSF

SYSTEM	\$/GSF	TOTAL \$ AMOUNT
02 EXISTING CONDITIONS (Selective Demolition)	18.31	378,460
03 CONCRETE	5.46	112,910
04 MASONRY	11.61	240,020
05 METALS	4.62	95,490
06 WOODS, PLASTICS & COMPOSITES	5.34	110,310
07 THERMAL & MOISTURE PROTECTION	17.03	352,020
08 OPENINGS	19.70	407,240
09 FINISHES	22.99	475,300
10 SPECIALTIES	6.61	136,720
11 EQUIPMENT	0.00	0
12 FURNISHINGS	0.28	5,740
14 CONVEYING EQUIPMENT	0.00	0
21 FIRE SUPPRESSION	3.57	73,850
22 PLUMBING	13.12	271,090
23 HVAC	36.16	747,480
26 ELECTRICAL	20.44	422,440
27 COMMUNICATIONS	3.23	66,680
28 ELECTRONIC SAFETY & SECURITY	6.67	137,850
31 EARTHWORK	2.70	55,710
32 EXTERIOR IMPROVEMENTS	2.19	45,330
33 UTILITIES	0.00	0
Subtotal Direct Cost	200.03	4,134,600
General Conditions, OH & Profit	56.46	1,167,000
Subtotal	256.49	5,301,600
Design Contingency – 20.0%	51.30	1,060,300
TOTAL JULY 2023	307.78	6,361,900
Labor & Material Escalation – 5.5%	16.93	349,900
TOTAL CONSTRUCTION COST	\$324.71	\$6,711,800

DESCRIPTION	QUANTITY	UNIT COST	TOTAL \$ AMOUNT
DIVISION 02 - EXISTING CONDITIONS			
02 41 Demolition			
Sawcut & Remove SOG	1,100 SF	8.00	8,800
Remove Mezzanine Structure & Railings	2,100 SF	10.00	21,000
Demo Exterior Wall	950 SF	20.00	19,000
Demo Existing Windows	500 SF	6.50	3,250
Remove Partition Wall	15,000 SF	3.00	45,000
Remove Door & Frame, Per Leaf	70 EA	125.00	8,750
Remove Flooring & Base	17,030 SF	1.50	25,545
Remove ACT Ceilings	17,030 SF	2.00	34,060
Remove Casework	150 LF	35.00	5,250
Remove Toilet Partitions & Toilet Accessories	7 EA	200.00	1,400
Remove Metal Mezzanine Stairs, Flight	4 EA	750.00	3,000
Remove Existing Roofing System to Deck	15,300 SF	4.00	61,200
Fire Suppression Demolition			
Remove Existing Wet Pipe Sprinkler System Incl			
Branch Piping, Hangers & Heads	17,030 SF	0.85	14,476
Plumbing Demolition			
Remove All Plumbing Fixtures, Piping, Equipment			
and Accessories	17,030 SF	2.00	34,060
HVAC Demolition			
Remove All HVAC Equipment, Ductwork, Piping,			
Grilles/Diffusers	17,030 SF	4.00	68,120
Electrical Demolition			
Demo All Interior Lighting/Devices/Data/FA			
Conduit & Conductor	17,030 SF	1.50	25,545
TOTAL DIVISION 02 - EXISTING CONDITIONS			378,460

DESCRIPTION	QUANTITY	UNIT COST	TOTAL \$ AMOUNT
DIVISION 03 - CONCRETE			
03 10 Concrete Forming & Accessories			
03 20 Concrete Reinforcing			
03 30 Cast-In-Place Concrete			
Foundations			
Exterior Strip Footings, 2-6 w	145 LF	60.00	8,700
Curved	40 LF	70.00	2,800
Interior Strip Footings, 2-6 w	230 LF		
Exterior Spread Footings	6 EA	650.00	3,900
Interior Spread Footings	7 EA	650.00	4,550
Stoop Footings	32 LF	50.00	1,600
CIP Concrete Piers	24 LF	125.00	3,000
SOG to Match Existing	2,630 SF	7.50	19,725
Patch SOG to Match Existing	1,100 SF	7.50	8,250
Stoop Slab-on-Grade	65 SF	6.00	390
Hollowcore Precast Floor Plank	1,010 SF	14.00	14,140
2" Topping Slab	1,010 SF	3.75	3,788
Hollowcore Precast Roof Plank	3,005 SF	14.00	42,070
TOTAL DIVISION 03 - CONCRETE			112,910

DESCRIPTION	QUANTITY	UNIT COST	TOTAL \$ AMOUNT
DIVISION 04 - MASONRY			
04 00 Maintenance of Masonry			
04 20 Unit Masonry			
Foundation Walls, 16"	580 SF	32.00	18,560
Segmented Curve	160 SF	40.00	6,400
Stoop Fndn Walls	128 SF	18.00	2,304
Exterior Walls			
CMU Backup Walls	1,980 SF	22.00	43,560
Face Brick Veneer	1,630 SF	26.00	42,380
Cast Stone Masonry Veneer	350 SF	35.00	12,250
Interior Walls			
CMU Interior Partitions	4,650 SF	22.00	102,300
Face Brick Veneer	400 SF	26.00	10,400
Bond Beam Lintels	55 LF	34.00	1,870
TOTAL DIVISION 04 - MASONRY			240,020

DESCRIPTION	QUANTITY	UNIT COST	TOTAL \$ AMOUNT
DIVISION 05 - METALS			
05 10 Structural Metal Framing Columns WF Structural Steel Mezz Floor Framing WF Structural Roof Steel Framing	156 LF 1,010 SF 2,630 SF	105.00 18.50 16.50	16,380 18,685 43,395
05 20 Metal Joists			
05 30 Metal Decking  Metal Roof Decking	570 SF	3.25	1,853
05 40 Cold Formed Metal Framing			
05 50 Metal Fabrications  Mezzanine Stairs & Railings			
Treads	100 LF	95.00	9,500
Landings	5 SF	130.00	650
Wall Mtd Railings	45 LF	65.00	2,925
Full Tier Railings	15 LF	140.00	2,100
TOTAL DIVISION 05 - METALS			95,490

DESCRIPTION	QUANTITY	UNIT COST	TOTAL \$ AMOUNT
DIVISION 06 - WOOD, PLASTICS & COMPOSITES			
06 10 Rough Carpentry Wood Blocking Allowance	1 LS	5,000.00	5,000
06 20 Finish Carpentry			
06 40 Architectural Wood Casework			
Plam Base Cabinets & Ctop	100 LF	375.00	37,500
Plam Wall Cabinets	75 LF	150.00	11,250
Council Bench w/ Kevlar Panels, Curved	28 LF	1,500.00	42,000
06 60 Plastic Fabrication			
Solid Surface Transaction Countertop	28 LF	145.00	4,060
Solid Surface Window Sills	140 LF	75.00	10,500
TOTAL DIVISION 06 - WOOD, PLASTICS & COMPOSITES			110,310

DESCRIPTION	QUANTITY	UNIT COST	TOTAL \$ AMOUNT
DIVISION 07 - THERMAL & MOISTURE PROTECTION			
07 10 Dampproofing & Waterproofing			
07 20 Thermal Protection Rigid Insulation @ Foundation Walls	740 SF	3.00	2,220
<ul><li>@ Perimeter SOG (Horizontal)</li><li>Rigid Insulation</li></ul>	740 SF 1,980 SF	3.00 3.25	2,220 6,435
07 24 Exterior Insulation & Finish System Air & Vapor Barrier	2,340 SF	4.75	11,115
07 25 Weather Barriers			
07 40 Roofing & Siding Panels Prefinished Metal Wall Panels	360 SF	40.00	14,400
07 46 Siding			
07 53 Membrane Roofing Adhered TPO Roofing w/ Sloped Insul, Full Roof	17,930 SF	16.00	286,880
07 60 Flashing & Sheet Metal Counterflashing & Parapet Cap Allowance	750 LF	32.00	24,000
07 80 Fire & Smoke Protection			
07 90 Joint Protection Sealant Allowance	1,000 LF	4.75	4,750
TOTAL DIVISION 07 - THERMAL & MOISTURE PROTEC	CTION		352,020

DESCRIPTION	QUANTITY	UNIT COST	TOTAL \$ AMOUNT
DIVISION 08 - OPENINGS			
08 10 Doors & Frames			
Exterior Doors			
Alum Fully Glazed Exterior Storefront Doors w/ Hardware	•		
Double	2 PR	8,555.00	17,110
HM Doors and Frames			
Single	4 EA	1,050.00	4,200
Interior Doors			
Alum Fully Glazed Interior Vestibule Doors w/ Hardware			
Single	з ЕА	4,275.00	12,825
Double	2 PR	8,555.00	17,110
HM Door & HM Frame			
Single	46 EA	950.00	43,700
Double	3 PR	1,900.00	5,700
SC Wd Door & HM Frames			
Single	34 EA	900.00	30,600
Double	1 PR	1,800.00	1,800
Wood Pocket Door w/ HM Frame & Hardware			
Single	3 EA	1,030.00	3,090
HM Sidelight Glazing	100 SF	65.00	6,500
Add For Half Lite	1 EA	375.00	375
Add For Narrow Lite	14 EA	125.00	1,750
Add for Door Louver	9 EA	250.00	2,250
Add for Bullet Resistant Door Assembly	2 EA	5,000.00	10,000

DESCRIPTION	QUANTITY	UNIT COST	TOTAL \$ AMOUNT
DIVISION 08 - OPENINGS			
08 30 Specialty Doors & Frames			
08 40 Entrances and Storefronts			
Aluminum Framed Storefront Window Glazing	660 SF	85.00	56,100
Aluminum Framed Interior Storefront Glazing	330 SF	75.00	24,750
08 50 Windows			
Aluminum Framed Exterior Window Glazing	410 SF	70.00	28,700
HM Glazed Transaction Window, Bullet-Resistant	200 SF	250.00	50,000
08 70 Hardware			
Door Hardware - Per Leaf	93 EA	975.00	90,675
08 90 Louvers			
TOTAL DIVISION 08 - OPENINGS			407,240

DESCRIPTION	QUANTITY	UNIT COST	TOTAL \$ AMOUNT
DIVISION 09 - FINISHES			
09 20 Plaster & Gypsum Board Exterior Walls Mtl Stud Exterior Wall w/ GB (1) Side,			
Densglass (1) Side, Insul Interior Walls	360 SF	7.75	2,790
Mtl Stud Chase/Furring Wall, GB (1) Side	9,810 SF	7.00	68,670
Mtl Stud Partition w/ GB Both Sides, Insul	14,200 SF	8.00	113,600
Add for Tile Backer	2,600 SF	3.75	9,750
Add for Bullet Resistant Panels	180 SF	110.00	19,800
09 30 Tiling			
Ceramic Tile Base	1,110 LF	12.00	13,320
Ceramic Floor Tile	2,880 SF	12.50	36,000
Ceramic Wall Tile	2,600 SF	11.00	28,600
09 50 Ceilings			
2x2 ACT	13,670 SF	4.75	64,933
GB Ceilings/Soffits	1,160 SF	9.50	11,020
Exposed - No Finish	5,840 SF	0.00	0
09 60 Flooring			
Carpet Tile	9,680 SF	4.50	43,560
Sealed Concrete	5,010 SF	1.25	6,263
Existing - No Work	3,100 SF	0.00	0

DESCRIPTION	QUANTITY	UNIT COST	TOTAL \$ AMOUNT
DIVISION 09 - FINISHES			
09 70 Wall Finishes			
Wall Base	2,500 LF	3.50	8,750
Acoustic Treatment Allowance	1 LS	5,000.00	5,000
09 90 Painting & Coating			
Paint GB Interior Walls	35,610 SF	0.85	30,269
Paint Interior of Exterior GB Wall	360 SF	0.85	306
Paint Gyp Board Ceilings/Soffits/Bulkheads	1,160 SF	1.00	1,160
Door & Frame Finish			
Paint/Stain Doors & Frames	93 EA	120.00	11,160
Paint HM Sidelights/Borrowed Lites	100 SF	3.50	350
TOTAL DIVISION 09 - FINISHES			475,300

DESCRIPTION	QUANTITY	UNIT COST	TOTAL \$ AMOUNT
DIVISION 10 - SPECIALTIES			
10 10 Information Specialties			
Code/Wayfinding Signage	20,670 SF	0.10	2,067
Interior Signage Allowance	1 LS	3,500.00	3,500
Exterior Building Signage Allowance	1 LS	10,000.00	10,000
10 20 Interior Specialties			
Toilet Accessories			
Grab Bars - Sets	8 EA	375.00	3,000
TP Dispenser	14 EA	90.00	1,260
Soap Dispenser	12 EA	95.00	1,140
Mirror	12 EA	125.00	1,500
Paper Towel Dispenser/Receptacle	12 EA	400.00	4,800
SN Receptacle	5 EA	90.00	450
Bath/Shower Accessories			
Grab Bars - Sets	2 EA	375.00	750
Shower Rod & Curtain	10 LF	10.00	100
Soap Dish	2 EA	65.00	130
Robe Hook	2 EA	65.00	130
Mop Shelf & Holder	2 EA	95.00	190
Corner Guards Allowance	30 EA	250.00	7,500
Metal Lockers	18 EA	400.00	7,200
Crew Lockers @ Squad Room	8 EA	3,500.00	28,000
Evidence Lockers/Shelving, Multiple Sizes	80 LF	500.00	40,000
Storage Shelving/Cabinets	100 LF	100.00	10,000
Operable Partition	300 SF	50.00	15,000
TOTAL DIVISION 10 - SPECIALTIES			136,720

DESCRIPTION	QUANTITY	UNIT COST	TOTAL \$ AMOUNT
DIVISION 11 - EQUIPMENT			
11 13 Loading Dock Equipment			
11 20 Commercial Equipment			
11 40 Food Service Equipment			
11 50 Educational & Scientific Equipment			
11 70 Healthcare Equipment			
TOTAL DIVISION 11 - EQUIPMENT			0
DIVISION 12 - FURNISHINGS			
12 20 Window Treatments Window Treatment Allowance	410 SF	8.50	3,485
12 30 Casework			
12 40 Furnishings & Accessories Recessed Entrance Mat w/ Frame	90 SF	25.00	2,250
TOTAL DIVISION 12 - FURNISHINGS			5,740

	ΙT		ГS

ONIT COSTS			
DESCRIPTION	QUANTITY	UNIT COST	TOTAL \$ AMOUNT
DIVISION 14 - CONVEYING EQUIPMENT			
Dividion 14 Conversion Lagrange			
14 20 Elevators n/a			
TOTAL DIVISION 14 - CONVEYING EQUIPMENT			0
DIVISION 21 - FIRE SUPPRESSION			
21 10 Water Based Fire-Suppression Systems Automatic Wet Pipe Sprinkler System w/ Main &			
Branch Piping & Heads	20,670 SF	3.50	72,350
Siamese Connection, Brass	1 EA	1,500.00	1,500
TOTAL DIVISION 21 - FIRE SUPPRESSION			73,850

DESCRIPTION	QUANTITY	UNIT COST	TOTAL \$ AMOUNT
DIVISION 22 - PLUMBING			
22 05 Common Work For Plumbing			
22 07 Plumbing Insulation			
22 10 Plumbing Piping & Pumps			
Domestic CW, HWS/R Piping & Insulation	20,670 SF	3.50	72,350
Thermostatic Mixing Valves - Allowance	21 EA	715.00	15,020
Test, Sanitize & Identify Plumbing Systems	20,670 SF	0.25	5,170
22 13 Facility Sanitary Sewerage			
Below and Above Grade Sanitary Sewer & Vent			
Piping & Accessories	20,670 SF	2.50	51,680
Floor Drains w/ Trap & Trim	14 EA	450.00	6,300
Trap Primer	2 EA	110.00	220
Shower Drains w/ Trap & Trim	2 EA	785.00	1,570
22 14 Facility Storm Drainage			
22 15 Compressed Air Systems			
Compressed Air Equipment, Piping, Reels			
& Outlets - Allowance	1 LS	25,000.00	25,000
22 34 Gas Fired Domestic Water Heaters			
Natural Gas Fired Water Heater w/ Flue	1 EA	5,000.00	5,000

DESCRIPTION	QUANTITY	UNIT COST	TOTAL \$ AMOUNT
DIVISION 22 - PLUMBING			
22 40 Plumbing Fixtures			
Water Closets	14 EA	1,700.00	23,800
Wall Carriers	14 EA	1,025.00	14,350
Urinals	5 EA	1,325.00	6,630
Wall Carriers	5 EA	570.00	2,850
Wall Hung Lavatory w/ Faucet	15 EA	975.00	14,630
Wall Carriers	15 EA	490.00	7,350
Lav-Guard Insulation Package	15 EA	115.00	1,730
Counter Mtd Single Basin Kitchen Sink w/ Faucet	1 EA	785.00	790
Counter Mtd Dbl Basin Kitchen Sink w/ Faucet	1 EA	950.00	950
Shower Head w/ Valve	2 EA	1,600.00	3,200
Janitor Mop Basin w/ Faucet, Floor Mtd	2 EA	750.00	1,500
Electric Water Cooler, SST Dual Level w/ Sensor	2 EA	5,500.00	11,000
TOTAL DIVISION 22 - PLUMBING			271,090

DESCRIPTION	QUANTITY	UNIT COST	TOTAL \$ AMOUNT
DIVISION 23 - HVAC			
23 05 Common Work Results For HVAC Test & Balance - HVAC System	20,670 SF	0.50	10,340
23 07 HVAC Insulation Included with Ductwork Below			
23 08 HVAC Commissioning Contractor Participation	1 LS	7,400.00	7,400
23 09 Instrumentation & Controls for HVAC Systems DDC Controls	20,670 SF	5.50	113,690
23 11 Facility Natural Gas Piping Natural Gas Piping	20,670 SF	1.75	36,170
23 21 Hydronic Piping & Pumps			
23 30 HVAC Air Distribution Galvanized Ductwork and Insulation	20,670 SF	9.50	196,370
23 34 HVAC Fans General Exhaust Fans - Allowance	1 LS	6,000.00	6,000
23 36 Air Terminal Units VAV Boxes	20,670 SF	1.75	36,170

DESCRIPTION	QUANTITY	UNIT COST	TOTAL \$ AMOUNT
DIVISION 23 - HVAC			
23 37 Air Outlets & Inlets Grilles, Registers, Diffusers & Dampers	20,670 SF	1.25	25,840
23 70 Central HVAC Equipment RTUs, Gas Fired, Htg/Cooling	4 EA	75,000.00	300,000
23 80 Decentralized HVAC Equipment Gas Fired Radiant Heaters Split System @ IT Room	1 LS 1 EA	10,000.00 5,500.00	10,000 5,500
23 83 Snowmelt Systems n/a		_	
TOTAL DIVISION 23 - HVAC			747,480

DESCRIPTION	QUANTITY	UNIT COST	TOTAL \$ AMOUNT
DIVISION 26 - ELECTRICAL			
26 05 Common Work Results For Electrical Commissioning of Electrical Systems Grounding, Bonding/ID/Labeling Systems	1 LS 20,670 SF	3,100.00 0.25	3,100 5,168
26 10 Medium Voltage Electrical Distribution			
26 20 Low Voltage Electrical Transmission Relocate Switchgear, Extend Main Feed Distribution Bds/Panelboards/Xfmers/ATS HVAC Feeds to Rooftop (New) Devices Duplex, GFI, W/P Receptacles, Floor Boxes, Cord Reels, Disconnects & Motor Control Wall/Floor Penetrations - Fire Rated Mechanical & Appliance Connections Basic Materials - Branch Conduit, Boxes & Wire	1 LS 20,670 SF 4 EA 20,670 SF 8 EA 9 EA 20,670 SF	40,000.00 3.50 2,000.00 1.50 150.00 150.00 4.50	40,000 72,345 8,000 31,005 1,200 1,350 93,015
26 30 Facility Electrical Power Generating			
26 50 Lighting LED Troffer/Downlights/Strip Fixtures, Dim Wall Packs LED W/P Lighting Control Panel, BacNET	20,670 SF 4 EA 20,670 SF	6.50 475.00 1.50	134,355 1,900 31,005
TOTAL DIVISION 26 - ELECTRICAL			422,440

DESCRIPTION	QUANTITY	UNIT COST	TOTAL \$ AMOUNT
DIVISION 27 - COMMUNICATIONS			
27 20 Data Communications Voice/Data Systems			
Devices, Jacks, Backbone & F.O Cabling	20,670 SF	1.75	36,173
Communications Room Equipment & UPS	1 EA	15,000.00	15,000
27 40 Audio Visual Communications			
Rough-In Conduit & Boxes	20,670 SF	0.75	15,503
27 50 Distributed Communications & Monitoring Systems		_	
TOTAL DIVISION 27 - COMMUNICATIONS			66,680
DIVISION 28 - ELECTRONIC SAFETY & SECURITY			
28 10 Electronic Access Control & Intrusion Detection			
Card Reader	14 EA	750.00	10,500
Dedicated Pathway & Cabling	20,670 SF	1.75	36,173
28 20 Electronic Surveillance			
Cameras	12 EA	1,250.00	15,000
Cabling Cat 6A (Data Rm to Cameras)	3,600 LF	2.50	9,000
Basic Materials Conduit, Boxes & J Hooks	20,670 SF	1.00	20,670
28 30 Electronic Detection & Alarm			
Addressable Fire Alarm System Complete	20,670 SF	2.25	46,508
TOTAL DIVISION 28 - ELECTRONIC SAFETY & SECURITY			137,850

TOTAL DIVISION 31 - EARTHWORK

### **UNIT COSTS**

DESCRIPTION	QUANTITY	UNIT COST	TOTAL \$ AMOUNT
DIVISION 31 - EARTHWORK			
31 10 Site Clearing Remove Landscaping Area Plantings, Rocks & Edging Remove Concrete Curb & Gutter Sawcut Paving Remove Concrete Sidewalk Paving Remove Concrete Fuel Island Slab Remove Bituminous Parking Lot Paving Remove Concrete Apron	1,755 SF 215 LF 175 LF 1,385 SF 1,500 SF 2,810 SF 500 SF	2.00 12.00 12.00 1.50 2.50 2.00	3,510 2,580 2,100 2,078 3,750 5,620 1,000
Remove Concrete Apron Remove Bollards Remove Fuel Pump Remove AG Fuel Tanks Remove Public Emergency Alert Siren & Pole Erosion Control Allowance	15 EA 1 EA 2 EA 1 EA 1 LS	2.00 400.00 500.00 2,000.00 500.00 750.00	6,000 500 4,000 500 750
31 20 Earth Moving Excavate Addition Foundations Backfill w/ Existing Material Regrade Disturbed Areas	666 CY 833 CY 1 LS	12.50 15.00 2,500.00	8,327 12,490 2,500
<ul><li>31 41 Shoring</li><li>31 60 Special Foundations</li></ul>		_	

55,710

#### **UNIT COSTS**

DESCRIPTION	QUANTITY	UNIT COST	TOTAL \$ AMOUNT
DIVISION 32 - EXTERIOR IMPROVEMENTS			
32 10 Bases, Ballasts, and Paving			
Concrete Curb & Gutter	200 LF	22.00	4,400
Concrete Sidewalk Paving	940 SF	6.50	6,110
Concrete Apron	425 SF	8.50	3,613
Bituminous Parking Lot Paving	427 SY	36.00	15,380
Parking Striping	440 LF	0.40	176
Painted "No Parking" Symbol	2 EA	250.00	500
Painted ADA Symbol	4 EA	100.00	400
32 30 Site Improvements			
Concrete Filled Pipe Bollards	10 EA	975.00	9,750
32 90 Planting			
Restore Landscaping @ Bldg Perimeter	1 LS	5,000.00	5,000
TOTAL DIVISION 32 - EXTERIOR IMPROVEMENTS			45,330

#### **DIVISION 33 - UTILITIES**

- 33 05 Common Work For Utilities
- 33 10 Water Utilities
- 33 30 Sanitary Sewerage Utilities
- 33 40 Storm Drainage Utilities
- 33 70 Electrical Utilities
- 33 80 Communications Utilities

### **TOTAL DIVISION 33 - UTILITIES**

0